Measuring well-governed migration The 2016 Mgration Governance Index

Collecting and using migration-related data for development: Cooperation and exchange in the European-African corridor

Rome, 30 Nov. — 2 Dec. 2016







Mgrationinthess



4.b SCHOLARSHIPS (STUDENT MOBILITY)



5.2 TRAFFICKING (FOCUS ON WOMEN AND GIRLS)



8.7 TRAFFICKING 8.8 MIGRANT WORKER RIGHTS (ESP. WOMEN MIGRANTS)



10.7 WELL-MANAGED MIGRATION POLICIES 10.c REMITTANCES



16.2 TRAFFICKING



17.16 GLOBAL
PARTNERSHIP
17.17 PUBLIC, PRIVATE
AND CS PARTNERSHIPS
17.18 DATA
DISAGGREGATION
(INCLUDING BY
MIGRATORY STATUS)



1.5 RESILIENCE TO CLIMATE EVENTS AND SOCIO ECONOMIC SHOCKS



3.8 ACHIEVING UNIVERSAL HEALTH COVERAGE



13.1-3 RESILIENCE TO CLIMATE HAZARDS AND NATURAL DISASTERS



11.5 REDUCE DEATHS AND NUMBER OF PEOPLE AFFECTED AND ECONOMIC LOSSES CAUSED BY DISASTERS
11.B CITIES IMPLEMENTING INTEGRATED POLICIES



What are well-managed migration policies?

Migration Governance Framework

- Adherence to international standards and the fulfillment of migrants' rights.
- **2. Evidence** and whole of-government approaches to migration governance.
- 3. Strong partnerships to support migration governance.

- Socioeconomic well-being of migrants and society.
- 2. Effective responses to the mobility dimensions of crises.
- 3. Safe, orderly and dignified pathways of migration.

IOM Council Resolution C 106/40 (Nov. 2015)

MiGoF

principles &

objectives





Measuring well-managed migration policies

Target 10.7: Failitate orderly, safe, regular and responsible migration and mobility of people, including through the implementation of planned and well-managed migration policies.

Indicator 10.72 Number of countries that have implemented well-managed migration policies (IOM and UNDES Ace possible outstool an agencies)

- Based on working definition from IOVi's 2015 Migration Governance Framework (MCOF):
 - 1. Institutional capacity and policy
 - 2. Migrant rights and integration
 - 3. Safe and orderly migration
 - 4. Labour migration and recruitment costs
 - 5. International cooperation and partnerships
 - 6. Humanitarian crises and migration policy



- And existing instrument: UN Inquiry among governments on Population and Development

Measuring well-manageo/migration policies: The Mgration Governance Index (MG)



Measuring well-governed migrationThe 2016 Migration Governance Index

A study by The Economist Intelligence Unit



- Commissioned by IOM implemented by the Economist Intelligence Unit (EIU)
- Aim evaluation of country-specific migration governance structures
- 1st phase: 15 pilot countries
- Note:
 - Bench-marking tool, nat ranking system
 - Largely based on MIGOF domains (no crisis-related migration)
 - Focus: governance inputs & processes, not outputs

Available at gmotaciomint/migration-governance-index-mgi

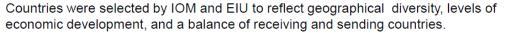


MG-pilot phase

Index construction: country sample

We have been researching 15 countries

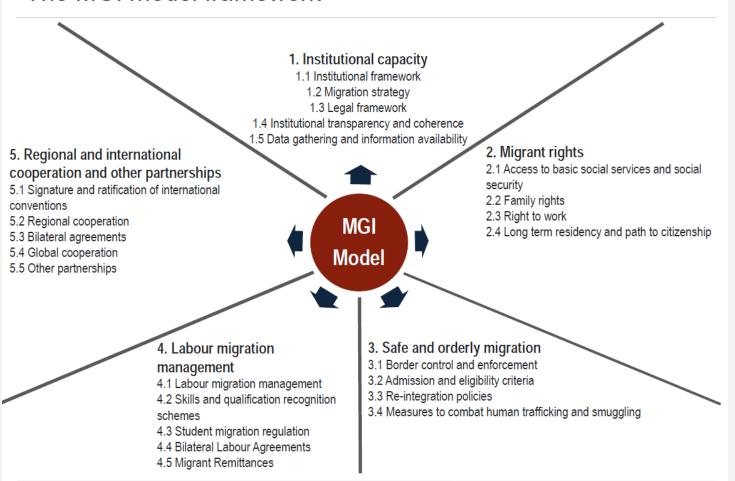








The MGI model framework



5 domains 23 indicators 73 sub-indicators



MG - pilot phase Methodology

Aggregation:

5 domains, each weighted 20% Indicators and sub-indicators equally weighted within each domain

- Sub-indicators include:

- Agovernment migration strategy
- Datagathering and information availability
- Rights to basic social services and social security
- Rightstolong-termresidency and pathway to ditizenship.
- Border control and enforcement
- Measures to combat human trafficking and smuggling
- Student migration regulation
- Sonature and ratification of international/ regional/ bilateral conventions





MG – pilot phæe (4) Example of results

Ghana

Click domain to show/hide the underlying indicators

| | | ♦ G | ♦ Ghana | | ♦ All countries | |
|--|-----------|------------|----------------|------------------------|-----------------|--|
| | | NASCENT | EMERGING | DEVELOPED | MATURE | |
| 1) INSTITUTIONAL CAPACITY | Developed | | ** | **** | ** * | |
| 2) MIGRANT RIGHTS | Emerging | | * • | *** + ** | • • | |
| 3) SAFE AND ORDERLY MIGRATION | Mature | | • • | x* 〈 | ** | |
| 4) LABOUR MIGRATION MANAGEMENT | Nascent | • | ** | » «+ « » | • | |
| 5) REGIONAL AND INTERNATIONAL COOPERATION AND OTHER PARTNERSHIPS | Developed | | | | * *** + | |





MG - pilot phæe (5) Keyfindings

Factors which contribute to comprehensive migration policy.

- A lead government agency which streamlines migration into all relevant policy areas (Canada, Costa Rica)
- Transparency

 across all domains of migration governance
 (e.g. having dear information about laws and publidy available data (South Korea, Sweden))
- Blateral/Regional/International collaboration
 on issues such as work visas and repatriation (The Philippines, Italy)

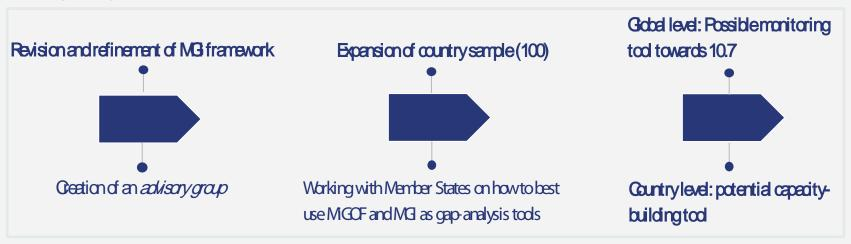




Waysforward

1.MG'Phæe2

(pending funding, over the next 2 years)



- 2 Finalizing methodology based on MCOF and UNInquiry
- 3. Monitoring migrant well-being, e.g. via the Callup World Poll (from policy "input" to "outcomes")

Contact:

Marzia Rango Research Officer

Global Migration Data Analysis Centre (GVDAC)
International Organization for Migration
Taubenstrasse 20
10117 Berlin – Germany
mrango@iomint



