

United Nations Demographic Yearbook data on adolescent fertility

Adriana Skenderi DESA/Statistics Division



UN DEMOGRAPHIC YEARBOOK DATA COLLECTION

Official national population estimates (annually)

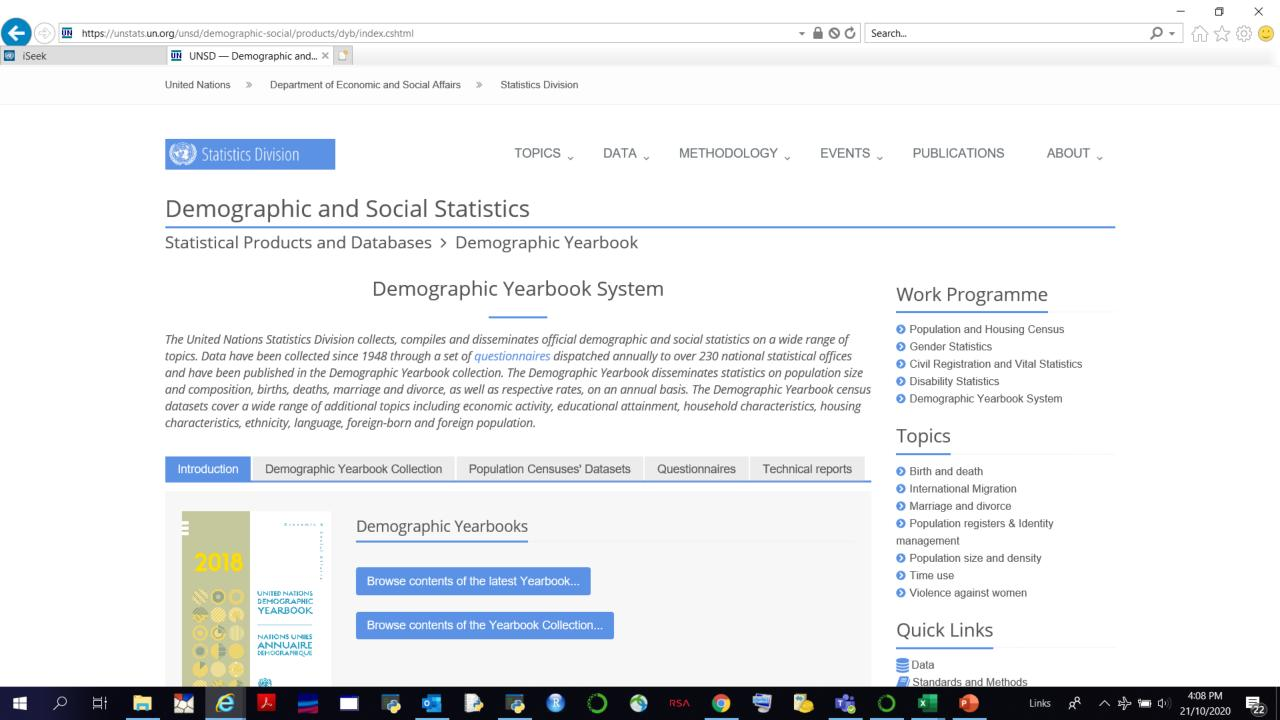
Vital statistics (annually)

International travel and migration statistics (annually)

Population and Housing Censuses data and metadata: upon conducting of a census and availability of census results

https://unstats.un.org/unsd/demographicsocial/products/dyb/index.cshtml

https://unstats.un.org/unsd/demographicsocial/products/dyb/index.cshtml#questionnaires



LIVE BIRTHS BY AGE OF MOTHER AND SEX OF CHILD

- collected every year with the vital statistics questionnaire

published in the Demographic
 Yearbooks and in UNdata portal in record format

- direct link to UNdata portal: http://data.un.org/Data.aspx?d=P OP&f=tableCode%3a260

ek	UNSD — Demographic							Find us on Facebook	Follow us on Twitter	Send us Feedbad
A world of information	tamarts Update Calenda	ar Glossa	ny API	More Search				T ACADOOK		- readed
stics										
e births by age of mot	ther and sex of child	🖌 Sear	:h glossar	ies						
urce: Demographic Statistic	s Database United Nation	s Statistics	Division							
		_								
	Download 🖬 Explore	Select co	umns 🌆 S	elect sort order	Link to this page					
ect filters:									Page 1 of 4223	
ntry or Area (178)	Country or Area	Year	Area	Sex	Age of mother	Record Type	Reliability	Source		^
Åland Islands 🔺	Åland Islands Åland Islands	2018	Total	Both Sexes	Total 10	Data tabulated by year of occurrence	Final figure, complete	2020	280	
Albania		2018	Total	Both Sexes		Data tabulated by year of occurrence	Final figure, complete		0	
lgeria	Åland Islands Åland Islands	2018 2018	Total Total	Both Sexes Both Sexes	10 - 14	Data tabulated by year of occurrence	Final figure, complete	2020	0	
merican Samoa	Åland Islands		Total	Both Sexes	12	Data tabulated by year of occurrence	Final figure, complete	2020		
Andorra	Åland Islands	2018 2018	Total	Both Sexes	12	Data tabulated by year of occurrence	Final figure, complete	2020	0	
- The second sec	Åland Islands	_	Total		13	Data tabulated by year of occurrence	Final figure, complete	2020		
(72)	Åland Islands	2018 2018	Total	Both Sexes Both Sexes	14	Data tabulated by year of occurrence	Final figure, complete	2020	0	
2019	Åland Islands	2018	-		15 - 19	Data tabulated by year of occurrence	Final figure, complete		3	
2018	Åland Islands	2018	Total Total	Both Sexes Both Sexes	15 - 19	Data tabulated by year of occurrence	Final figure, complete	2020	2	
2017	Åland Islands			Both Sexes	16	Data tabulated by year of occurrence	Final figure, complete			
2016	Åland Islands	2018	Total			Data tabulated by year of occurrence	Final figure, complete	2020	0	
2015	Aland Islands	2018	Total	Both Sexes	18	Data tabulated by year of occurrence	Final figure, complete	2020	0	
× ×		2018	Total	Both Sexes		Data tabulated by year of occurrence	Final figure, complete	2020	1	
More >>	Åland Islands	2018	Total	Both Sexes	20	Data tabulated by year of occurrence	Final figure, complete	2020	1	
pply Filters	Åland Islands	2018	Total	Both Sexes	20 - 24	Data tabulated by year of occurrence	Final figure, complete	2020	35	
	Åland Islands Åland Islands	2018	Total	Both Sexes	21	Data tabulated by year of occurrence	Final figure, complete	2020	2	
		2018	Total	Both Sexes	22	Data tabulated by year of occurrence	Final figure, complete	2020	12	
	Åland Islands	2018	Total	Both Sexes	23	Data tabulated by year of occurrence	Final figure, complete	2020	7	×
	Åland Islands	2018	Total	Both Sexes	24	Data tabulated by year of occurrence	Final figure, complete	2020	13	
	Source									
	Demographic Statist	in Datab								

LIVE BIRTHS BY AGE OF MOTHER AND SEX OF CHILD

- In Demographic Yearbooks, data are published according to the conventional age groups of mothers

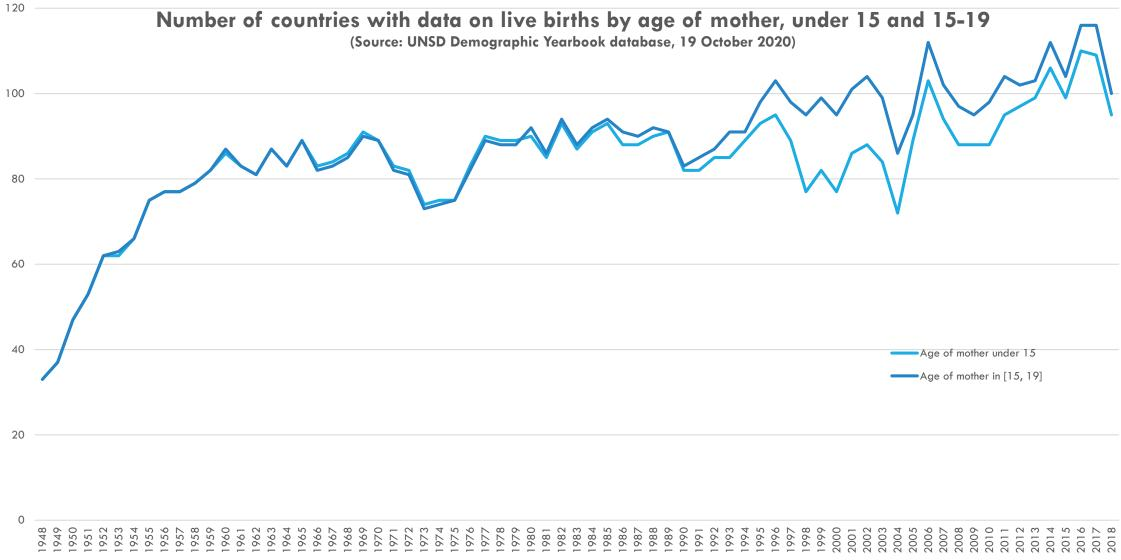
- In the Demographic Statistics database (DYB database), data are also available for single ages and non-conventional age groups, as reported

- Reference years 1948-1986: data are available for age of mother under 15 (0-14), but not for further breakdowns by age

- Age group 10-14 appears for the first time with reference year 1987

- Data for single year ages of mothers 12, 13, 14 appear for the first time with reference year 1991

🞹 UNSD — Demographi	c and So 🖉 unst	ats un org	X (m UNdate Lire	cord view LLi	ve birt 🍊 New tab	•				
	364	191 ¹⁹	173 ¹⁹		40 - 44	397			16.7	
50 +		6 297 ¹⁹	5 627 ¹⁹		45 - 49	36			1.7	
Unknown - Inconnu	11 942	6 297 18	5 62718		Paraguay ¹¹	50			1.7	
Chile - Chili					2016 (+U)					
2017* (C)		444 00010	107 50 (10		Total	122 336				
Total	219 186	111 660 ¹⁹	107 501 ¹⁹	46.9	10 - 14	215				
10 - 14	476				15 - 19	15 391				
15 - 19	16 823			26.9	20 - 24	32 373				
20 - 24	45 006			65.1	25 - 29	30 646				
25 - 29	59 403			78.9	30 - 34	22 502				
30 - 34	53 919			75.9	35 - 39	11 900				
35 - 39	33 573			52.8	40 - 44	3 863				
40 - 44	9 105			14.6	40 - 44	776				
45 - 49	545			0.9	43 - 49 50 +	253				
50 +	34				Unknown - Inconnu	233 4 417				
Unknown - Inconnu	302				Peru - Pérou ²²	4 4 1 /				
Colombia - Colombie					2017* (+U)					
2017 (U)						544 007	004 007	050 500		
Total	656 704	336 576 ¹⁹	320 035 ¹⁹		Total	511 867 1 453	261 367 747	250 500 706		
10 - 14	5 883	3 065 ¹⁹	2 817 ¹⁹		10 - 14	1 453 61 285	31 305	29 980		
15 - 19	128 634	66 315 ¹⁹	62 299 ¹⁹		15 - 19					
20 - 24	190 092	97 116 ¹⁹	92 954 ¹⁹		20 - 24	124 865 121 992	64 206 62 078	60 659		
25 - 29	154 921	79 371 ¹⁹	75 530 ¹⁹		25 - 29	121 992 104 704	62 078 53 392	59 914 51 312		
30 - 34	105 381	54 244 ¹⁹	51 123 ¹⁹		30 - 34	70 016	35 785			
35 - 39	57 095	28 988 ¹⁹	28 098 ¹⁹		35 - 39	70 076 25 453		34 231 12 631		
40 - 44	13 444	6 869 ¹⁹	6 568 ¹⁹		40 - 44	25 453 1 993	12 822 984	12 031		
45 - 49	1 027	486 ¹⁹	541 ¹⁹		45 - 49	1993		58		
50 +	146	86 ¹⁹	60 ¹⁹		50 +	100	48	50		
Unknown - Inconnu	81	36 ¹⁹	45 ¹⁹		Unknown - Inconnu	-	-	-		
	01	3010	4510		Suriname					
Ecuador - Équateur ²¹					2017 (C)	0.705	5.040	4 770	05 F	
2017* (U)	000 400	4 47 700	1 10 0 10		Total	9 785	5 012	4 773	65.5	
Total	288 123 2 247	147 783	140 340 1 065		10 - 14	45			577	
10 - 14		1 182			15 - 19	1 368			57.7	
15 - 19	54 051	27 861	26 190		20 - 24	2 390			103.0	
20 - 24 25 - 29	77 725 67 801	39 964 34 722	37 761 33 079		25 - 29 30 - 34	2 516			111.3 95.1	



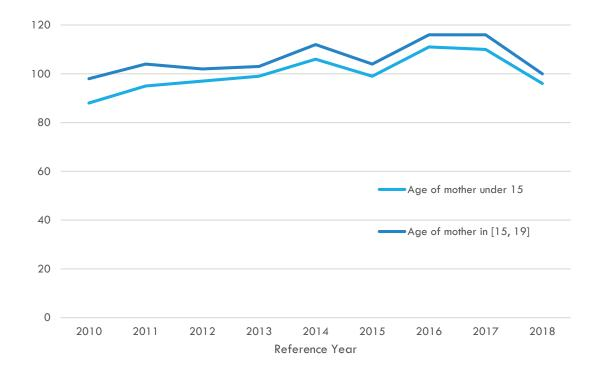
Reference Year

- Number of Countries with at least one data point during 2010 onward on live births by age of mother under 15 and any age or age group within is 143

- Number of Countries with at least one data point during 2010 onward on live births by age of mother 15-19 and any age or age group within is 156

- This is an indication that not all countries report every year

Number of countries with data on live births by age of mother under 15 and 15 – 19 (Source: UNSD Demographic Yearbook database, 20 October 2020)



Number of Countries with available data on live births by age of mother under 15, by record type and reliability: 2010-2019

Record Type	Reliability	Number of Countries
Data tabulated by year of occurrence	Final figure, complete	100
	Final figure, incomplete/questionable reliability	11
	Other estimate	1
	Provisional figure	8
	Provisional figure with questionable reliability	3
Data tabulated by year of registration	Final figure, complete	18
	Final figure, incomplete/questionable reliability	14
	Provisional figure	3
	Provisional figure with questionable reliability	1
Vital statistics from census	Other estimate	29
Source: UNSD Demographic Statististics Database (DYB database), 19 October	r 2020	

Note: There are non-zero data for the following single ages and age groups under 15: 0-12, 0-14, 10, 10-14, 11, 12, 12-14, 13, 13-14, 14.

Number of Countries with available data on live births by age of mother under 15, by record type and reliability: 2010-2019 **Record Type** Reliability Africa America, America, Europe Oceania Asia North South Data tabulated by year of Final figure, complete 22 20 42 6 6 4 occurrence Final figure, incomplete/questionable reliability 3 2 2 4 Other estimate **Provisional figure** 5 2 Provisional figure with questionable reliability 3 Final figure, complete Data tabulated by year of 2 3 2 1 6 4 registration Final figure, incomplete/questionable reliability 3 3 2 2 4 **Provisional figure** 1 Provisional figure with questionable reliability 1 Vital statistics from census Other estimate 3 3 6 4 11 2 Source: UNSD Demographic Statististics Database (DYB database), 19 October 2020

Note: There are non-zero data for the following single ages and age groups under 15: 0-12, 0-14, 10, 10-14, 11, 12, 12-14, 13, 13-14, 14.

Number of Countries with available data on live births by age of mother 15-19, by record type and reliability: 2010-2019

Record Type	Reliability	Number of Countries
Data tabulated by year of occurrence	Final figure, complete	104
	Final figure, incomplete/questionable reliability	12
	Other estimate	1
	Provisional figure	8
	Provisional figure with questionable reliability	3
Data tabulated by year of registration	Final figure, complete	18
	Final figure, incomplete/questionable reliability	14
	Provisional figure	3
	Provisional figure with questionable reliability	1
Vital statistics from census	Other estimate	39
Source: UNSD Demographic Yearbook Database, 20 October 2020		
Note: There are non-zero data for the following single ages and age	group: 15, 16, 17, 18, 19, 15-19.	

Note: There are non-zero data for the following single ages and age group: 15, 16, 17, 18, 19, 15-19.

Number of Countries with available data on live births by age of mother 15-19, by record type and reliability: 2010-2019

Record Type	Reliability	Africa	America, North	America, South	Asia	Europe	Oceania
Data tabulated by year of	Final figure, complete	7	22	6	20	42	7
occurrence	Final figure, incomplete/questionable reliability	3	2	4	3		
	Other estimate	5	Z	1	5		
	Provisional figure		5	1	2		
	Provisional figure with questionable reliability			3			
Data tabulated by year of	Final figure, complete	2	3	1	6	4	2
registration	Final figure, incomplete/questionable reliability	4	3	3	2		2
	Provisional figure	1				1	1
	Provisional figure with questionable reliability			1			
Vital statistics from census	Other estimate	8	6	4	8	11	2
Source: UNSD Demographic Statististics Database (I	DYB database), 19 October 2020						

Note: There are non-zero data for the following single ages and age group: 15, 16, 17, 18, 19, 15-19.

LIVE BIRTHS BY BIRTH ORDER AND AGE OF MOTHER

File Hom	e Insert	Page Layout	Formulas	Data R	eview View	Help Unit	e Connections	Unite Docs	Design	✓ Search					🖻 Sha	re 🖓 Comment
Paste	Arial	~ 8	• A^ A`	= = = %	>¶ ~ ≥¶ ~ 2t	Wrap Text	General		Conditional	Format as Cell	Insert De	elete Format	∑ AutoSum ✓	$A_Z Y \qquad \bigcirc$ Sort & Find &	Ideas Se	ensitivity
~ 💞	B I Ū	~ 🖽 ~ 🖉	~ <u>A</u> ~	= = = +	= →=	Merge & Center	~ \$ ~ 5		Formatting ~	Table ~ Styles ~	~	~ ~	🞸 Clear 🗠	Filter ~ Select ~		~
Clipboard 🗔		Font	5		Alignment			lumber 🗔		Styles		ells	Editi		Ideas S	ensitivity
C16	- : ×	\checkmark f_x														
			D	F	F	G	н	1	J	к	1	м	N	0	Р	Q
		ision - Demograph											Country-Name			
4 Questionnaire		- 1											Reporting Year: 2020			
5																
6 Table 6. Live b	births by age o	f mother and live	birth order													
7 8																
	_						Live-bi	rth order								
Age of mothe	er (in years)	Total	1	2	3	4	5	6	7	8	9	10+	Unknown			
11																
12 NEW OR REVIS	SED FIGURES	(see below for dat	a on our files)													
13 Latest availabl	le year:															
14																
16 Total																
17 10 - 1	14															
18 15 - 1	19															
19 20 - 2																
20 25 - 2																
21 30 - 3																
22 <u>35 - 3</u> 23 40 - 4																
23 <u>40 - 4</u> 24 <u>45 - 4</u>																
24 45 - 4																
26 Unknown																
28																
27 28 29 Notes																
	T 11 0 1 7				T C 4 T											
 ▲ ▶ … 		able 3 Table	e 4 Table 5	Table 6	Table 6.1 T	able / Table	e 8 Table 9	Table 10		(+)					m	



Thank you.

60

TTTTTTTTTT

HEILER I