

LDC status



Inclusion: 1971

Graduation: 19 December 1994

Reports and resolutions



Inclusion

CDP reports: 1971

GA resolution: A/RES/2768(XXVI)

Graduation

CDP reports: 1991, 1994 GA resolution: A/RES/49/133

Key figures*

* Data from the 2024 triennial review

Gross national income (GNI) per capita*



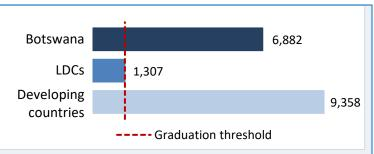
Value

\$6,882

Thresholds:

Inclusion: Graduation:

\$1,088 or below \$1,306 or above



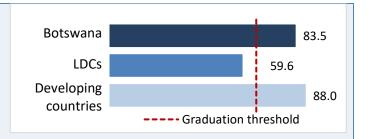
Human assets index (HAI)*



Value: 83.5

Thresholds

Inclusion: 60.0 or below Graduation: 66.0 or above



HAI indicators*

Under-five mortality rate

Value: 38.7 Index: 82.6

Source: UN IAG for Child Mortality Estimation

Prevalence of stunting

Value: 21.6 Index: 61.8

Source: UNICEF/WHO/World Bank Joint Child

Malnutrition Estimates

Maternal mortality rate



Value: 186 Index: 84.9

Source: UN IAG for Maternal Mortality

Lower secondary education completion rate



Value: 90.3 Index: 89.2 Source: UNESCO

Adult literacy rate



Value: 86.8 Index: 82.4 Source: UNESCO

Gender parity index for lower secondary education completion



Value: 1.0 Index: 100.0 Source: UNESCO

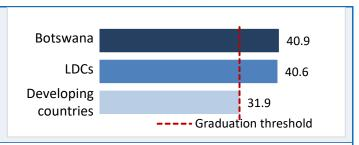
Economic and environmental vulnerability index (EVI)*



Value: 40.9

Thresholds

Inclusion: 36.0 or above Graduation: 32.0 or below



EVI indicators*

Share of agriculture, forestry and fishing in GDP



Value: 2.0 Index: 1.7

Source: UN/DESA, Statistics Division

Remoteness and landlockedness

Value: 86.7 Index: 95.8

Source: CDP Secretariat

Merchandise export concentration



Value: 8.4 Index: 73.7 Source: UNCTAD

Instability of exports of goods and services



Value: 11.8 Index: 23.7

Source: UN/DESA, Statistics Division

Share of population in low elevated coastal zones



Value: 0.0 Index: 0.0 Source: CIESIN

Share of population living in drylands

*4

Value: 100.0 Index: 100.0

Source: CDP Secretariat

Instability of agricultural production



Value: 6.7 Index: 27.9 Source: FA0

Victims of disasters



Value: 0.06 Index: 4.4 Source: UNDRR