

LDC status



Inclusion: 1971

Reports and resolutions



Inclusion


CDP report: 1971

GA resolution: A/RES/2768(XXVI)

Key figures*

* Data from the 2024 triennial review

Gross national income (GNI) per capita*



Human assets index (HAI)*



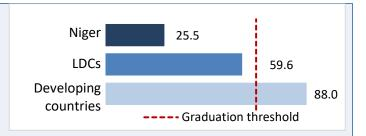
Value: 25.5

117.3

34.9

Thresholds

Inclusion: 60.0 or below Graduation: 66.0 or above



HAI indicators*

Under-five mortality rate

Value: Index:

Source: UN IAG for Child Mortality Estimation

Prevalence of stunting

Value: 47.4 Index: 10.2

Source: UNICEF/WHO/World Bank Joint Child

Malnutrition Estimates

Maternal mortality rate



Value: 441 Index: 63.5

Source: UN IAG for Maternal Mortality

Lower secondary education completion rate



Value: 34.0 Index: 26.7 Source: UNESCO

Adult literacy rate



Value: 38.1 Index: 17.5 Source: UNESCO

Gender parity index for lower secondary education completion



Value: 0.4 Index: 0.0 Source: UNESCO


Economic and environmental vulnerability index (EVI)*



Value: 54.2

Thresholds

Inclusion: 36.0 or above Graduation: 32.0 or below



EVI indicators*

Share of agriculture, forestry and fishing in GDP



Value: 39.5 Index: 65.3

Source: UN/DESA, Statistics Division

Remoteness and landlockedness

 \sim

Value: 55.4 Index: 56.8

Source: CDP Secretariat

Merchandise export concentration



Value: 9.2 Index: 85.8 Source: UNCTAD

Instability of exports of goods and services



Value: 3.5 Index: 7.1

Source: UN/DESA, Statistics Division

Share of population in low elevated coastal zones



Value: 0.0 Index: 0.0 Source: CIESIN

Share of population living in drylands



Value: 98.2 Index: 98.2

Source: CDP Secretariat Instability of agricultural production

Value: 6.6 Index: 27.4 Source: FAO

Victims of disasters



Value: 10.17 Index: 93.2 Source: UNDRR