

LDC status



Inclusion: 1971

Reports and resolutions



Inclusion

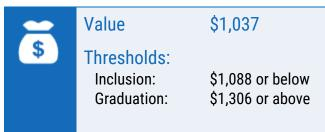
CDP report: 1971

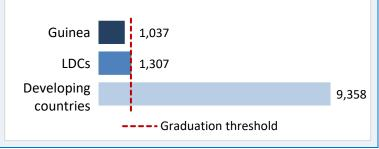
GA resolution: A/RES/2768(XXVI)

Key figures*

* Data from the 2024 triennial review

Gross national income (GNI) per capita*





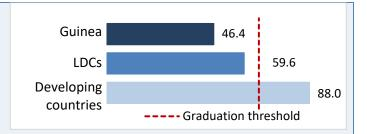
Human assets index (HAI)*



Value: 46.4

Thresholds

Inclusion: 60.0 or below Graduation: 66.0 or above



HAI indicators*

Under-five mortality rate

Value: 96.0 Index: 47.9

Source: UN IAG for Child Mortality Estimation

Prevalence of stunting



Value: 27.9 Index: 49.2

Source: UNICEF/WHO/World Bank Joint Child

Malnutrition Estimates

Maternal mortality rate



Value: 553 Index: 54.1

Source: UN IAG for Maternal Mortality

Lower secondary education completion rate



Value: 40.7 Index: 34.1 Source: UNESCO

Adult literacy rate



Value: 45.3 Index: 27.1 Source: UNESCO

Gender parity index for gross secondary school enrolment



Value: 0.8 Index: 66.1 Source: UNESCO

Economic and environmental vulnerability index (EVI)*



Value: 29.2

Thresholds

Inclusion: 36.0 or above Graduation: 32.0 or below



EVI indicators*

Share of agriculture, forestry and fishing in GDP



Value: 29.0 Index: 47.4

Source: UN/DESA, Statistics Division

Remoteness and landlockedness



Value: 49.7 Index: 49.6

Source: CDP Secretariat

Merchandise export concentration



Value: 8.2 Index: 70.8 Source: UNCTAD

Instability of exports of goods and services



Value: 18.7 Index: 37.4

Source: UN/DESA, Statistics Division

Share of population in low elevated coastal zones



Value: 2.3 Index: 6.7 Source: CIESIN

Share of population living in drylands



Value: 0.0 Index: 0.0

Source: CDP Secretariat

Instability of agricultural production



Value: 1.1 Index: 0.0 Source: FAO

Victims of disasters



Value: 0.17 Index: 21.6 Source: UNDRR