

LDC status



Inclusion: 1994

Reports and resolutions



Inclusion


CDP report: 1994

GA resolution: A/RES/49/133

Key figures*

* Data from the 2024 triennial review

Gross national income (GNI) per capita*



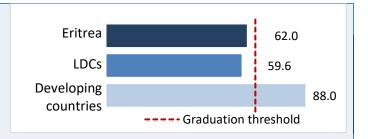
Human assets index (HAI)*



Value: 62.0

Thresholds

Inclusion: 60.0 or below Graduation: 66.0 or above



HAI indicators*

Under-five mortality rate

•

Value: 36.6 Index: 83.9

Source: UN IAG for Child Mortality Estimation

Prevalence of stunting



Value: 50.2 Index: 4.6

Source: UNICEF/WHO/World Bank Joint Child

Malnutrition Estimates

Maternal mortality rate



Value: 322 Index: 73.5

Source: UN IAG for Maternal Mortality

Lower secondary education completion rate



Value: 47.3 Index: 41.4 Source: UNESCO

Adult literacy rate



Value: 76.6 Index: 68.8 Source: UNESCO

Gender parity index for lower secondary education completion



Value: 1.0 Index: 100.0 Source: UNESCO

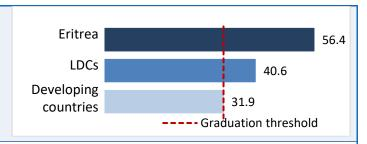
Economic and environmental vulnerability index (EVI)*



Value: 56.4

Thresholds

Inclusion: 36.0 or above Graduation: 32.0 or below



EVI indicators*

Share of agriculture, forestry and fishing in GDP



Value: 17.3 Index: 27.6

Source: UN/DESA, Statistics Division

Remoteness and landlockedness



Value: 40.7 Index: 38.3

Source: CDP Secretariat

Merchandise export concentration



Value: 8.5 Index: 74.3 Source: UNCTAD

Instability of exports of goods and services



Value: 25.2 Index: 50.4

Source: UN/DESA, Statistics Division

Share of population in low elevated coastal zones



Value: 15.5 Index: 44.2 Source: CIESIN

Share of population living in drylands



Value: 99.8 Index: 99.8

Source: CDP Secretariat

Instability of agricultural production



Value: 9.0 Index: 40.5 Source: FA0

Victims of disasters



Value: 3.77 Index: 75.8 Source: UNDRR