
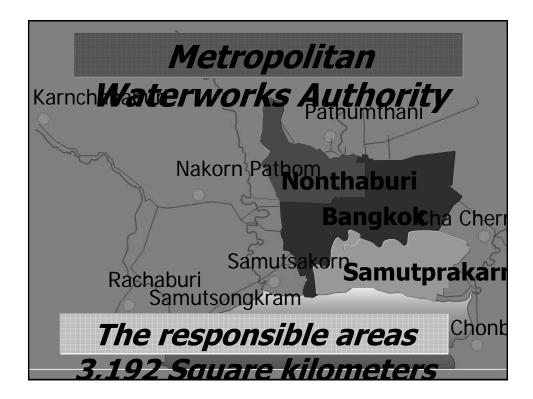
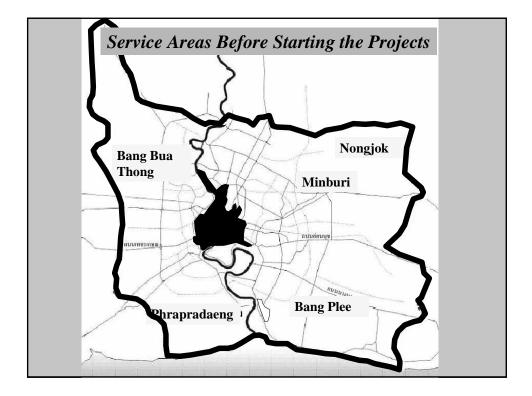



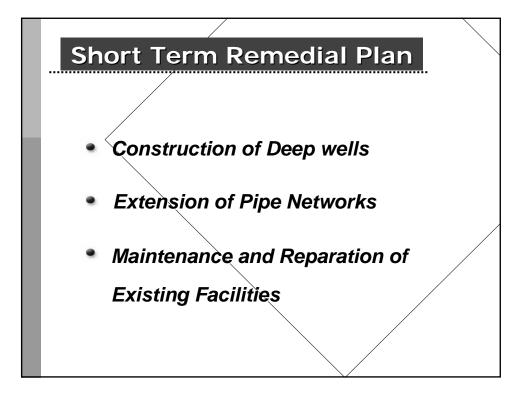
Metropolitan V	Vaterworks Authority (MWA) Back Ground
Establishment	: Year 1967 under MWA ACT
Responsible Area	: 3,192 sq.km.
Population	: approx. 3.0 millions in 1967
	(approx. 8.1 millions in 2005)
Existing Water Su	pply
Facilities (1967) :	1. Sam Sen Water Treatment
	Plants, capacity 550,000CMD.
	2. Thonburi Water Treatment
	Plants, capacity 170,000 CMD.
	3. Deep Wells 150,000 CMD.
	4. Four Pipe Networks

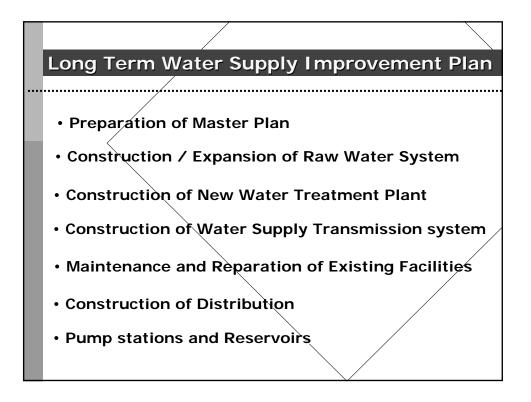


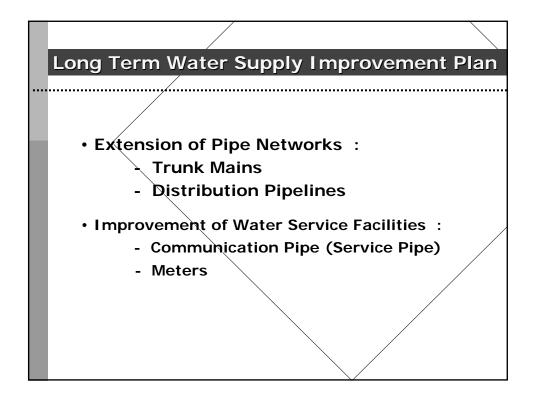


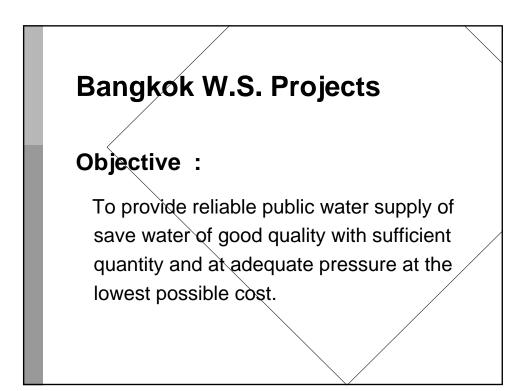


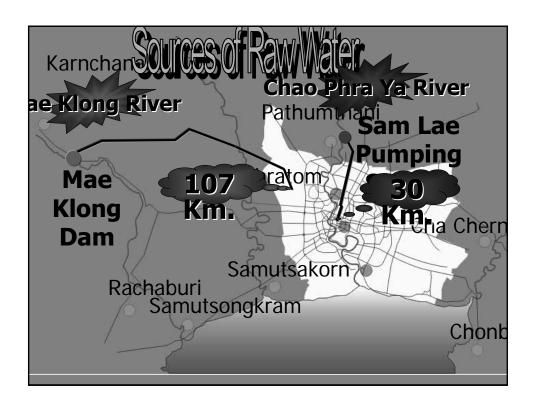




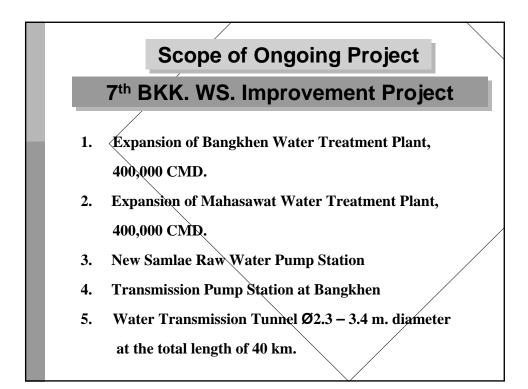


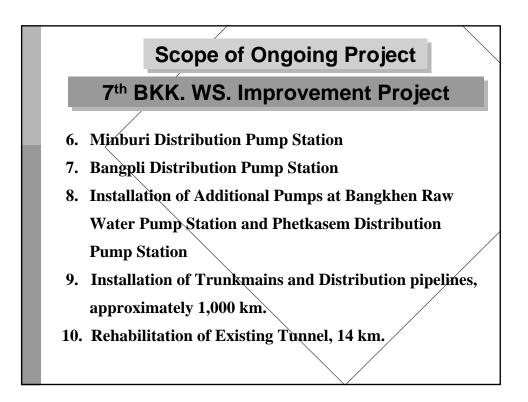


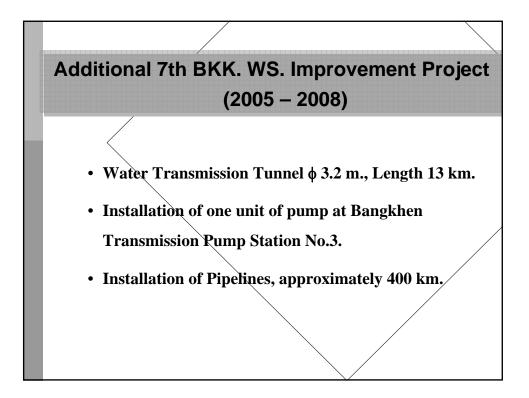


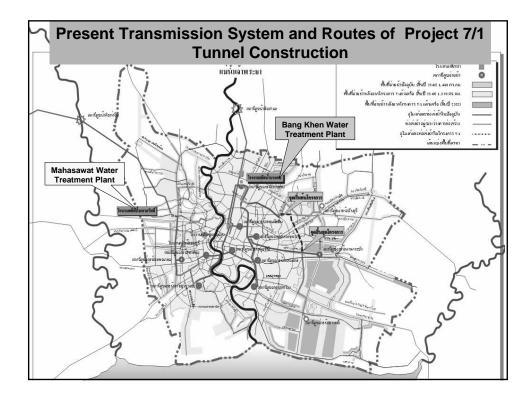


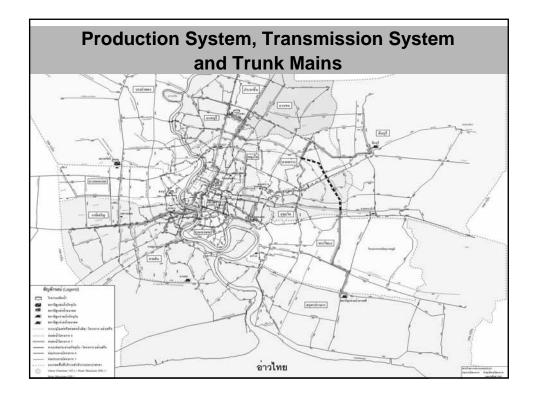
Bangkok Water Supply Improvement Projects									
Projects	Construction Period	Project Cost (Mil. Baht)	Area Served		Population Served				
Flojecis			(Sq.Km)		(Mils.)				
				%		%			
	1967		240	7.5	1.8	60			
First Bangkok Water Supply Improvement	1974 - 1979	4672.9	290	9.1	2.8	46.6			
Second Bangkok Water Supply Improvement	1980 - 1986	5489.6	475	14.9	3.6	54.3			
Third Bangkok Water Supply Improvement	1985 - 1992	9846.1	740	23.2	5.4	75.7			
Fourth Bangkok Water Supply Improvement	1991 - 2000	6706.5	1240	38.8	6.3	84.2			
Fifth Bangkok Water Supply Improvement	1992 - 2002	6972	1450	45.4	6.7	86.3			
Network System Improvement	1994 - 2003	4690.1	-	-	-	-			
West Bank Raw Water Canal	1994 - 2002	5611.7	-	-	-	-			
Sixth Bangkok Water Supply Improvement	1995 - 2003	10113	1480	46.4	6.9	86.9			
Seventh Bangkok Water Supply Improvement	1999 - 2006	25177.3	1855	58.1	7.5	89.9			
Eight Bangkok Water Supply Improvement	2007 - 2012	7800.0	2035	63.7	8.3	95.5			
			/						

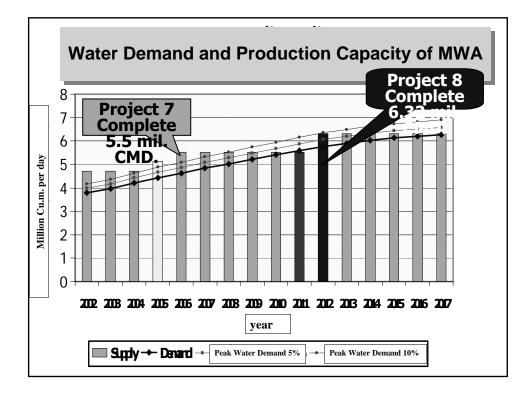


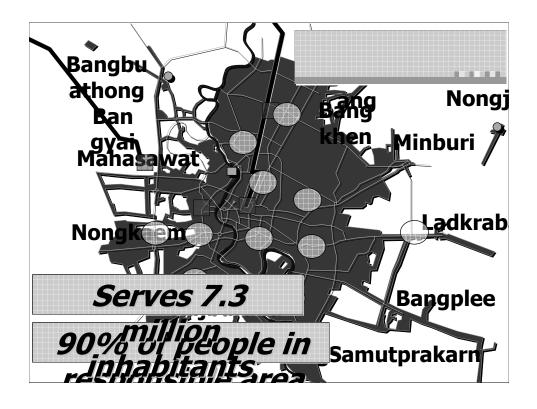








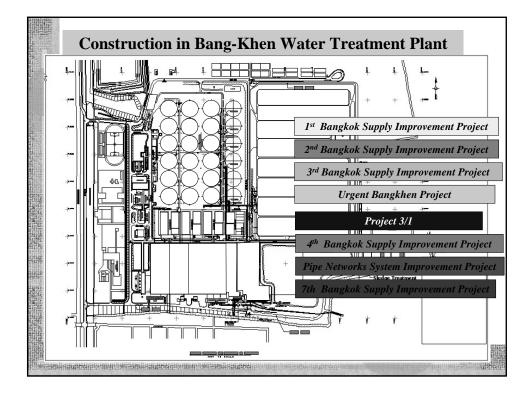








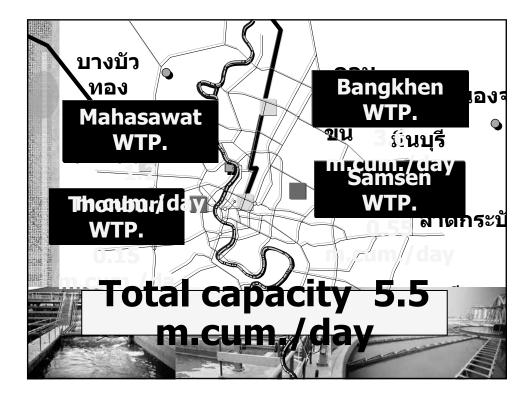








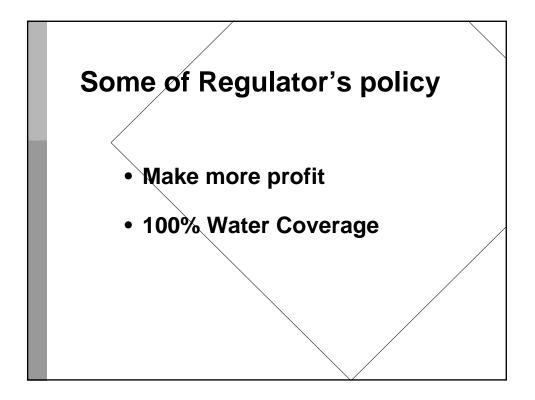


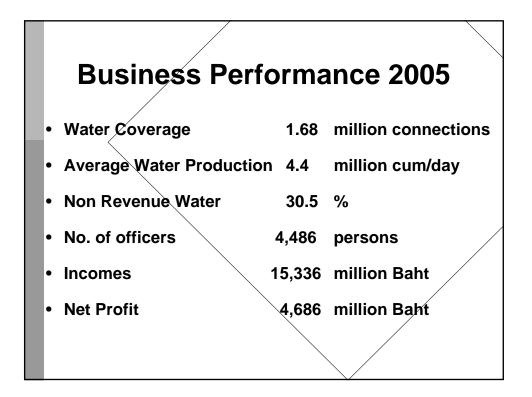












Water TARIFFS (1999 to date)								
Residence		Commerce, Government Agency, State Enterprise, Industry and others						
Volume (cu.m.)	Water Tariffs (Baht/cu.m.)	Volume (cu.m.)	Water Tariffs (Baht/cu.m.)					
0-30	8.50 (Not less than 45.00 Baht)	0-10	9.50 (Not less than 90.00 Baht)					
31-40	10.30	11-20	10.70					
41-50	10.35	21-30	10.95					
51-60	10.68	31-40	13.21					
61-70	11.00	51-60	13.54					
71-80	11.33	61-80	13.86					
81-90	12.50	81-100	14.19					
91-100	12.82	101-120	14.51					
101-120	13.15	121-160	15.16					
121-160	13.47	161-200	15.49					
161-200	13.80	Over 200	15.81					
Over 200	14.45							

