

World YOUTH Report

... young people have made it abundantly clear that they want to be involved in the decisions impacting society and addressing climate change is no exception. Throughout the world, youth have developed creative ways to raise awareness, share information, build capacities, and work together on climate change mitigation



societies in which they live and are seeking alternative lifestyles. This could mean a drive for change. Young people around the world are increasingly making small but important changes that represent essential steps in their transition to a more sustainable lifestyle. Youth can start right where they are, and many...

Youth & CLIMATE CHANGE





United Nations publication

Sales No. E.10.IV.11

ISBN 978-92-1-130303-2

Copyright © United Nations, 2010

All rights reserved.

Printed by the United Nations, New York

This publication is available at www.un.org/youth. It is also available for Kindle, iPad, Nook and other e-book readers. For more details, please visit www.un.org/publications.

ACKNOWLEDGEMENTS

The World Youth Report: Youth and Climate Change represents a collaborative effort, made possible by the input and feedback received from experts in the field of youth and climate change and from partners throughout the United Nations system working on issues relating to youth development and climate change. The contributions from youth around the world were invaluable in the preparation of the Report.

To obtain background information for the *Report*, the United Nations Programme on Youth issued a call for input. The positive response from young individuals, youth-led and youth-focused organizations, and institutions working in the area of climate change is a testimony to the extensive interest in the topic of youth and climate change. Contributions were carefully screened and helped inform the content of the final *Report*. They provided an important overview of the broad range of climate change adaptation and mitigation activities in which young people around the world are engaged. Most of the examples provided in chapter IV of the present *Report* are based on these contributions. Unfortunately, owing to the large volume of contributions received, it is not possible to list all those who provided input individually. The United Nations Programme on Youth is deeply grateful for all the inputs received.

DESA

The Department of Economic and Social Affairs of the United Nations Secretariat is a vital interface between global policies in the economic, social and environmental spheres and national action. The Department works in three main interlinked areas: it compiles, generates and analyses a wide range of economic, social and environmental data and information on which Members States of the United Nations draw to review common problems and to take stock of policy options; it facilitates the negotiations of Member States in many intergovernmental bodies on joint courses of action to address ongoing or emerging global challenges; and it advises interested Governments on the ways and means of translating policy frameworks developed in United Nations conferences and summits into programmes at the country level and, through technical assistance, helps build national capacities.

NOTE

The designations employed and the presentation of material in this publication do not imply the expression of any opinion whatsoever on the part of the Secretariat of the United Nations concerning the legal status of any country, territory, city or area or of its authorities, or concerning the delimitation of its frontiers or boundaries. The assignment of countries or areas to specific groupings is for analytical convenience and does not imply any assumption regarding political or other affiliation of countries or territories by the United Nations. The designations "developed" and "developing" are intended for statistical and analytical convenience and do not necessarily express a judgment about the stage reached by a particular country or area in the development process.

EXPLANATORY-NOTES

References to dollars (\$) indicate United States dollars, unless otherwise stated.

When a print edition of a source exists, the print version is the authoritative one. United Nations documents reproduced online are deemed official only as they appear in the United Nations Official Document System. United Nations documentation obtained from other United Nations and non-United Nations sources are for informational purposes only. The Organization does not make any warranties or representations as to the accuracy or completeness of such materials.

The following abbreviations have been used in the Report:

AC C	air conditioner	UNFCCC	United Nations Framework Convention on Climate Change	
CDM	Clean Development Mechanism	UNEP	United Nations Environment Programme	
CER CFL CO ₂ COP	certified emission reduction compact fluorescent lighting carbon dioxide Conference of the Parties to the	UNICEF USP YJF	United Nations Children's Fund University of the South Pacific Youth Forum Jeunesse	
	United Nations Framework Convention on Climate Change	YMCA	Young Men's Christian Association	
CSD	Commission on Sustainable Development	YOUNGO	youth constituency (COP sessions)	
DHF	dengue haemorrhagic fever	Technical note		
ERU	emission reduction unit	In this publication, unless otherwise indicated the term "youth" refers to all those between the		
F	Fahrenheit			
FAO	Food and Agriculture Organization of the United Nations	ages of 15 and 24, as reflected in the World Programme of Action for Youth. The term "young people" may be used interchangeably with the word "youth" in the text.		
GHG	greenhouse gas			
ICMYO	International Coordination Meeting of Youth Organisations	Note on country groupings and subgroupings		
IPCC	Intergovernmental Panel on Climate Change	Unless otherwise indicated, the following country groupings and subgroupings have been used in this <i>Report</i> :		
KCYP	Kibera Community Youth Programme			
NGO	non-governmental organization	Asia: Afghanistan, Bangladesh, Bhutan,		
NYU	New York University	Brunei Darussalam, Cambodia, China, Hong Kong Special Administrative Region of China, Macao Special Administrative Region of China, Democratic People's Republic of		
OECD	Organization for Economic Cooperation and Development			
UNESCO	United Nations Educational, Scientific and Cultural Organization	Korea, India, Indonesia, Islamic Rep of Iran, Japan, Lao People's Democ		

Republic, Malaysia, Maldives, Mongolia, Myanmar, Nepal, Pakistan, Philippines, Republic of Korea, Singapore, Sri Lanka, Thailand, Timor-Leste, Viet Nam;

Sub-Saharan Africa: Angola, Benin, Botswana, Burkina Faso, Burundi, Cameroon, Cape Verde, Central African Republic, Chad, Comoros, Congo, Côte d'Ivoire, Democratic Republic of the Congo, Djibouti, Equatorial Guinea, Eritrea, Ethiopia, Gabon, Gambia, Ghana, Guinea, Guinea-Bissau, Kenya, Lesotho, Liberia, Madagascar, Malawi, Mauritania, Mauritius, Mali, Mayotte, Mozambique, Namibia, Niger, Nigeria, Réunion, Rwanda, Saint Helena, Sao Tome and Principe, Senegal, Seychelles, Sierra Leone, Somalia, South Africa, Swaziland, Togo, Uganda, United Republic of Tanzania, Zambia, Zimbabwe;

Latin America: Argentina, Belize, Bolivia, Brazil, Chile, Colombia, Costa Rica, Ecuador, El Salvador, Falkland Islands (Malvinas), French Guiana, Guatemala, Guyana, Honduras, Mexico, Nicaragua, Panama, Paraguay, Peru, Suriname, Uruguay, Venezuela;

Middle East and North Africa: Algeria, Bahrain, Djibouti, Egypt, Islamic Republic of Iran, Iraq, Israel, Jordan, Kuwait, Lebanon, Libyan Arab Jamahiriya, Malta, Morocco, Oman, Qatar, Saudi Arabia, Syrian Arab Republic, Tunisia, United Arab Emirates, Occupied Palestinian Territory, Yemen;

Eastern Europe and the Commonwealth of Independent States: Albania, Armenia, Azerbaijan, Belarus, Bosnia and Herzegovina, Bulgaria, Croatia, Czech Republic, Estonia, Georgia, Hungary, Kazakhstan, Kyrgyzstan, Latvia, Lithuania, Montenegro, Poland, Moldova, Romania, Russian Federation, Serbia, Slovakia, Slovenia, Tajikistan, Turkmenistan, Ukraine, Uzbekistan, former Yugoslav Republic of Macedonia;

Small island developing States: American Samoa, Anguilla, Antigua and Barbuda, Aruba, Bahamas, Barbados, Belize, British Virgin Islands, Cape Verde, Comoros, Cook Islands,

Cuba, Dominica, Dominican Republic, Fiji, French Polynesia, Grenada, Guam, Guinea-Bissau, Guyana, Haiti, Jamaica, Kiribati, Maldives, Marshall Islands, Mauritius, Federated States of Micronesia, Montserrat, Nauru, Netherlands Antilles, New Caledonia, Niue, Northern Mariana Islands, Palau, Papua New Guinea, Puerto Rico, Samoa, Sao Tome and Principe, Seychelles, Singapore, Solomon Islands, Saint Kitts and Nevis, Saint Lucia, Saint Vincent and the Grenadines, Suriname, Timor-Leste, Tonga, Trinidad and Tobago;

Developed market economies: Australia, Austria, Belgium, Cyprus, Denmark, Finland, France, Germany, Greece, Iceland, Ireland, Italy, Japan, the Netherlands, New Zealand, Norway, Portugal, Spain, Sweden, Switzerland, United Kingdom of Great Britain and Northern Ireland, United States of America.

The following symbols have been used in the annex tables included in the *Report*:

Two dots (..) indicate that data are not available or are not separately reported.

An em dash (—) indicates that the item is nil or negligible.

A hyphen (-) indicates that the item is not applicable.

A minus sign (-) indicates a deficit or decrease, except as indicated.

A full stop (.) is used to indicate decimals.

A slash (/) between years indicates a statistical year, for example, 1990/91.

Use of a hyphen (-) between years, for example, 1990-1991, signifies the full period involved, including the beginning and end years.

Details and percentages in tables do not necessarily add to totals, because of rounding.

Annual rates of growth or change, unless otherwise stated, refer to annual compound rates.

PHOTO CREDITS:

shootnations.org produced by Plan International and Shoot Experience:

Agnieszka Kozlowska: page ii-iii

Lauren Card page xviii - 1

William Lyte: page 10

Filipciuc Andrada: page 19

Alex Kozobolis: page 29

Filipciuc Andrada-Diana: page 38

Nilyma Khan: page 43

Lameck Nyagudi: page 47

Zabir Hasan: page 56

Katharina Kuehnel: page 62

Edna Loureiro: page 67


Ruli Amrullah: page 71

Claudia Morais: page 75

Mark-David Pfeifer: page 88-89

Florin Kiritescu: page 94

Wei Yun Chung: page 172-173



V

CONTENTS

Acknowledgements	V
Explanatory notes	
INTRODUCTION	
Why "youth and climate change" now?	XVI
Overview of the Report	XVII
I. CLIMATE CHANGE: THE BASICS	
The facts about climate change	3
The impact of a changing climate on ecosystems and livelihoods	6
The international framework for combating climate change	7
The United Nations Framework Convention on Climate Change	8
The Kyoto Protocol to the United Nations Framework Convention on Climate Change	9
Youth and Rio+20	10
Suggestions for further reading	11
II. COMPROMISED FUTURES? YOUTH DEVELOPMENT AND THE EFFECTS OF CLIMATE CHANGE	
The compound effects of climate change on health and safety	15
Extreme weather events increase health hazards	15
particularly where sanitation is poor and waste- water management Insufficient	16
Reduced access to clean water compromises health	16
Higher temperatures increase exposure to disease	16
and increase the threat of heat stress	17
The food security dilemma	18
Climate change mitigation and food security: an added challenge?	20
The impact of climate change on young people's livelihoods	
Negative consequences	21

Potential positive consequences—	00
including green jobs	22
The migration equation	22
Climate, conflict, and youth	24
Final analysis	26
Suggestions for further reading	28
III. ADDRESSING CLIMATE CHANGE AT ITS ROOTS	30
Consumption patterns and sustainable lifestyles	
The dominant youth market	32
Young people's ecological footprint	32
The consumption paradox: Do young people walk the talk?	33
Education for change	35
Key features of effective education for sustainable development	35
Challenges in implementing education for sustainable development	38
Non-formal climate change education	39
Preparing young people to take advantage of green job opportunities	39
Education and training	42
Youth entrepreneurship	44
Environmental public employment programmes	44
Suggestions for further reading	46
IV. MOVING FORWARD: YOUTH TAKING ACTION AND MAKING A DIFFERENCE	48
Promoting youth participation within the United Nations	49
Youth participation and the United Nations Framework Convention on Climate Change	51
Youth participation: climbing the ladder towards genuine empowerment	54
The ladder of participation	54
Youth participation in climate change initiatives around the world	55
Informing and educating youth	55

	Young people sharing information and building capacity	57
	Youth applying information and communication technologies	58
	Youth gathering and analysing information	59
	Youth involvement in campaigning, lobbying, and advocacy	60
	Youth engaging in consultation	61
	Youth taking the initiative	61
	Youth participating in policy development	63
	Youth as partners in decision-making	64
Youth	mobilizing themselves: youth-led organizations	65
The role of young people in promoting and effecting change		66
Barriers to youth engagement and the way forward		69
Conclusion		69
CALLING ALL YOUTH		72
BIBLIOGRAPHY		76
STATISTICAL ANNEX		90
	Introduction	90
	1. Youth population indicators, 2010	95
	2. Urban and rural distribution of youth, 1990-2005	102
	3. Youth literacy rates, 1985-2008	108
	4. Gross enrolment ratios for primary, secondary and tertiary education, 2008	116
	5. Net enrolment ratios for primary and secondary education, 2008	124
	6. Primary to secondary school transition rates, 2007-2008	132
	7. Youth labour force participation rates, 2008	138
	8. Youth unemployment indicators	144
	9. Youth undernutrition and shelter deprivation	154
	10. Youth access to sanitation and water	158
	11. Leading causes of death among youth	164



PROF	ILE OF	YOUTH	170
Brief o	demogr	aphic and development profile of youth	170
FIGUE	RES		
	1.1	Trends in global average surface temperature	3
	1.2	Extreme weather events, 1970-2005	4
	1.3	Share of different sectors in total anthropogenic greenhouse gas emissions in terms of CO2-equivalent emissions, 2004	5
	1.4	Annual per capita emissions in selected regions, 1950-2005	5
	1.5	Projected impacts of climate change	6
	II.1	The complex relationship between conflict over natural resources and climate change	25
	II.2	Dependency ratio in renewable water	26
	III.1	The consumption process	31
	IV.1	Youth actions for sustainable lifestyles	68
BOXE	S		
	1.1	The Intergovernmental Panel on Climate Change	7
	1.2	Growing Green Globally: A snapshot on the Green Growth model for development	12
	II.1	Dengue: a resurgent virus	17
	11.2	Marjorie's story: a Filipina shell fisher in warm waters	21
	11.3	Permanent inundation and forced migration	23
	11.4	Climate change and indigenous youth	26
	III.1	Defining sustainable lifestyles `	34
	III.2	The OzonAction Education Pack	36
	III.3	Promoting education for sustainable development at the highest level	37
	III.4	Tertiary climate change education in the Pacific Islands	39
	III.5	Youth harnessing the power of the sun through the production of solar photovoltaic panels	40
	III.6	City garbage recyclers in low-income estates	41
	111.7	Youth employment through invasive alien species eradication	45



IV.1	The World Programme of Action for Youth on the importance of participation	49
IV.2	Mainstreaming indigenous peoples' issues in inter- national development assistance programmes and funds dedicated to addressing climate change	50
IV.3	Youth voices at the fifteenth session of the Conference of the Parties (COP 15)	52
IV.4	The status of the youth constituency in activities carried out under the auspices of the United Nations Framework Convention on Climate Change	53
IV.5	Youth climate campaigning "down under"	65