SHARED WATER RESOURCES: CONFLICT, COOPERATION & CLIMATE

Aaron T. Wolf, Ph.D. Oregon State University

Special Event of the Economic and Financial Committee of the United Nations General Assembly: "Enhancing Governance on Water"

7 November 2009

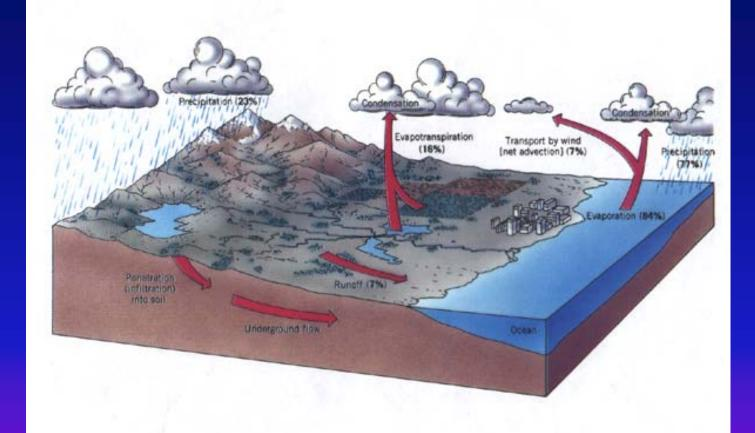
Email: wolfa@geo.orst.edu

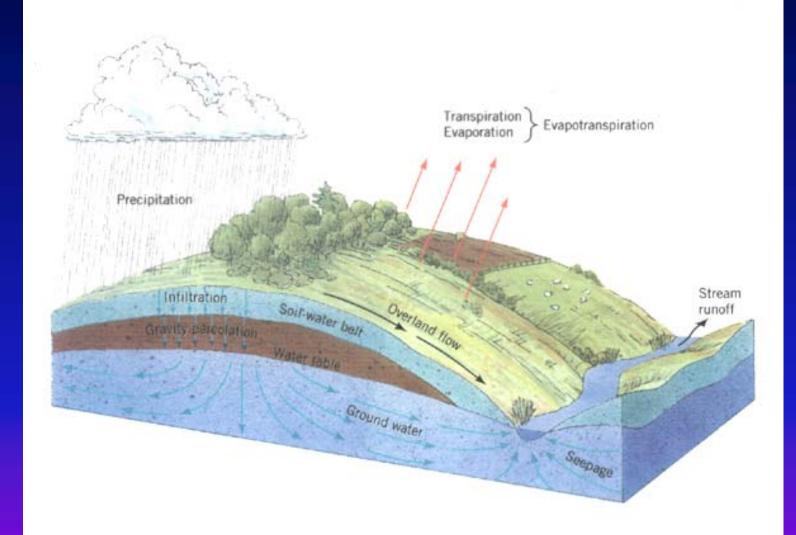
Website: www.transboundarywaters.orst.edu

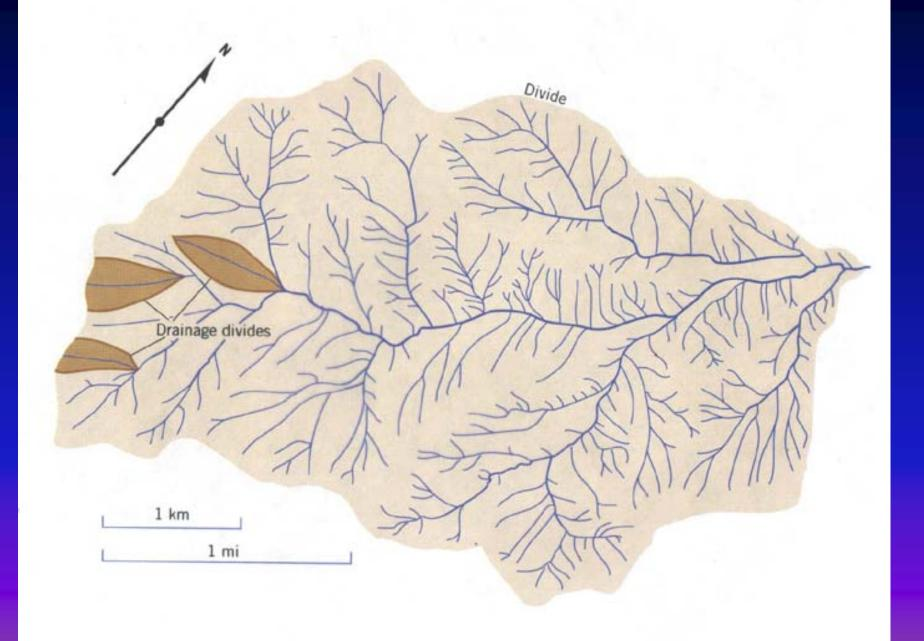
Global Water Crisis

- •2.4 billion people lack access to adequate sanitation
- >1 billion people lack access to safe drinking water
- •At least 250 million illnesses result
- 2.2 to 5 million deaths
- 20% of irrigated lands are salt-laden

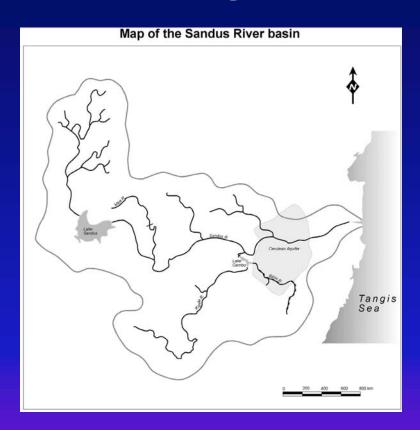
- •Water-related disease costs US\$125 billion/yr.
- •Would "only" cost US\$7-50 billion/yr. to resolve

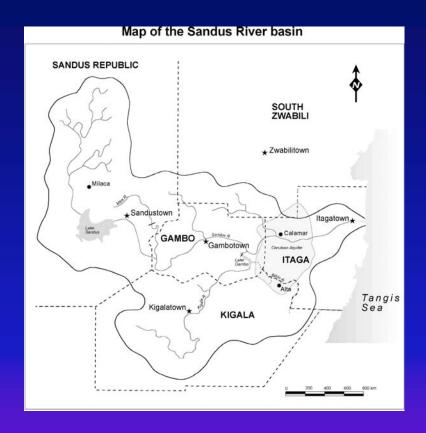






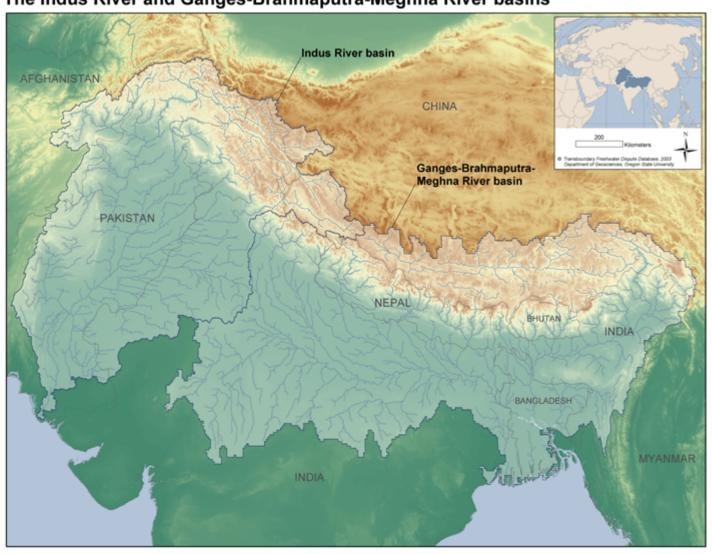
What is International Water Conflict Management & Transformation??



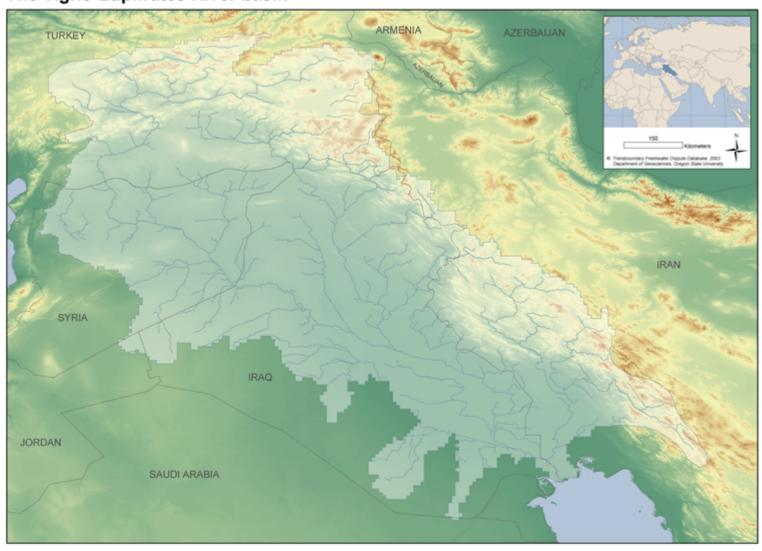


What changes when a border is present?
What capacity do we need to address the change?

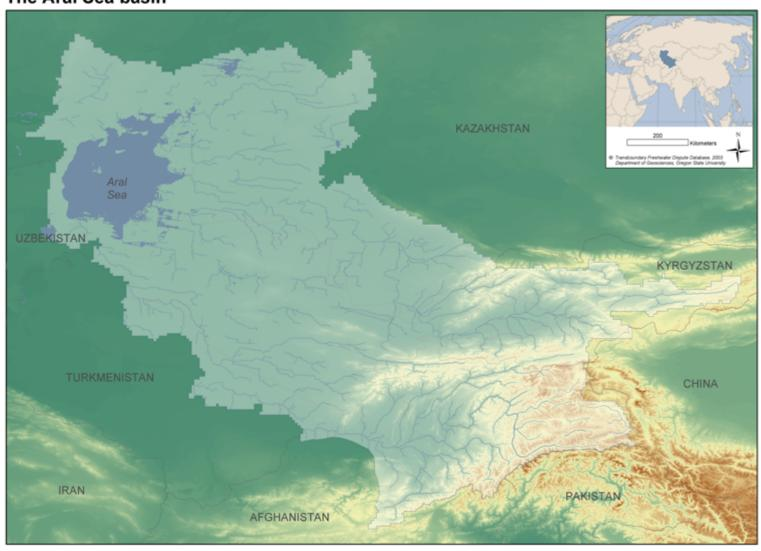
The Indus River and Ganges-Brahmaputra-Meghna River basins



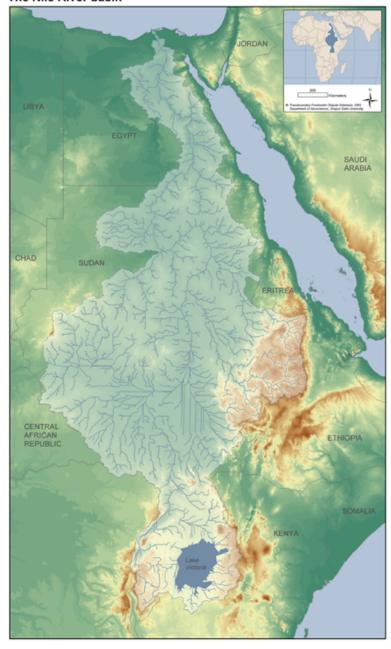
The Tigris-Euphrates River basin



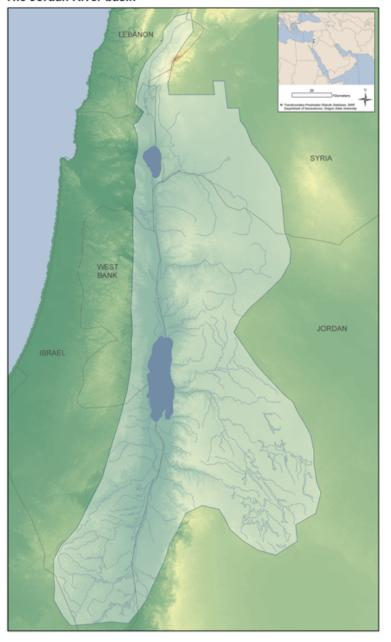
The Aral Sea basin



The Nile River basin



The Jordan River basin



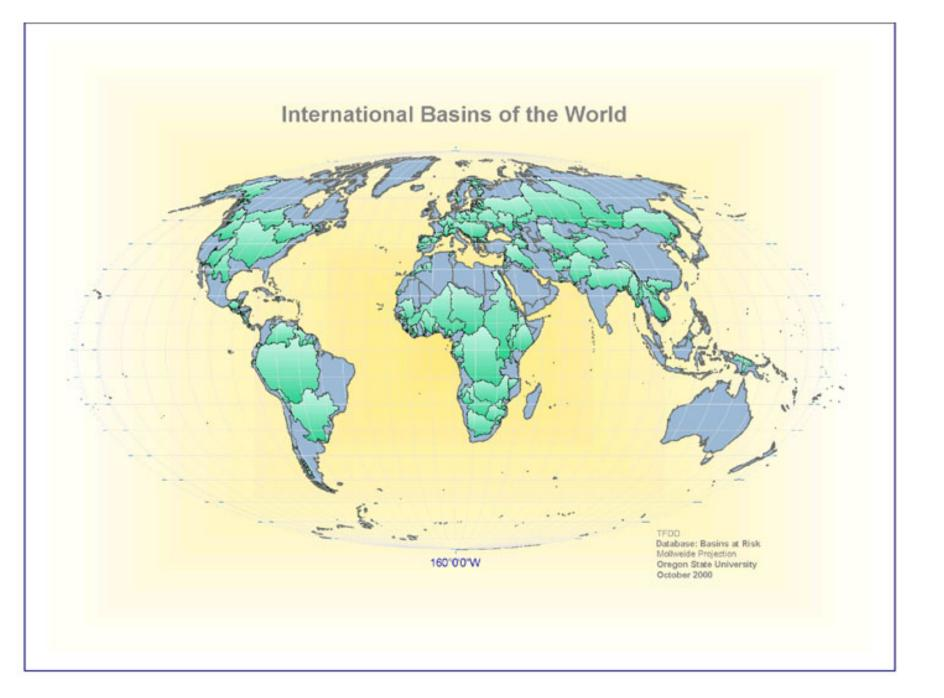
Water and Conflict

"Fierce competition for fresh water may well become a source of conflict and wars in the future."

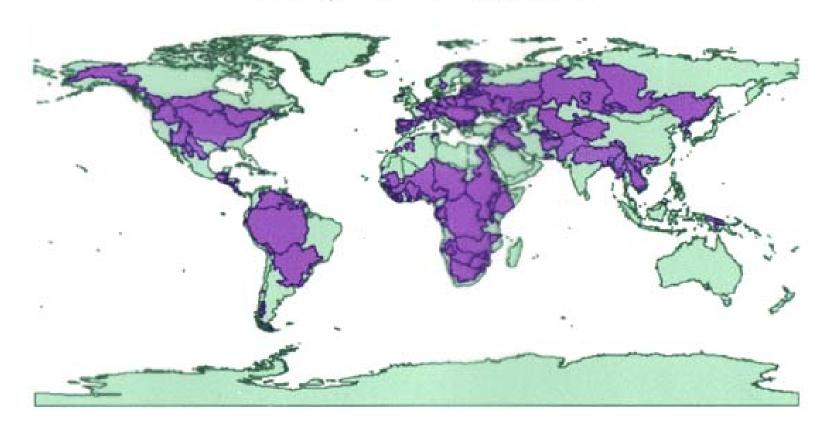
- Kofi Annan, March 2001

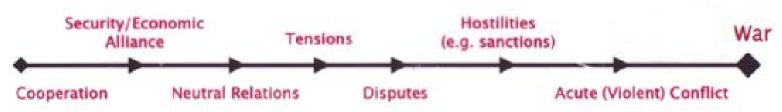
Water Myths and Water Facts

Myth 1: Water Wars are Prevalent and Inevitable



Scale of Conflict



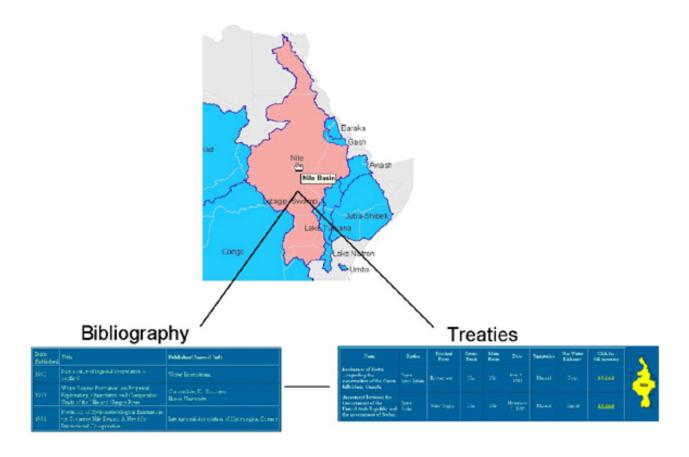


The Transboundary Freshwater Dispute Database

A Project of
Oregon State University
Department of Geosciences
and the Northwest Alliance for
Computational Science

- •Reference to 3,600 water-related treaties (805-1997)
- •Full-text of 400 treaties and 40 US compacts, entered in computer database
- •Detailed negotiating notes (primary or secondary) from fourteen case-studies of water conflict resolution
- •Annotated bibliography of "State of the Art" of water dispute resolution literature
- •News files on cases of acute water-related disputes
- •Indigenous methods of water dispute resolution

Interactive Search Interface

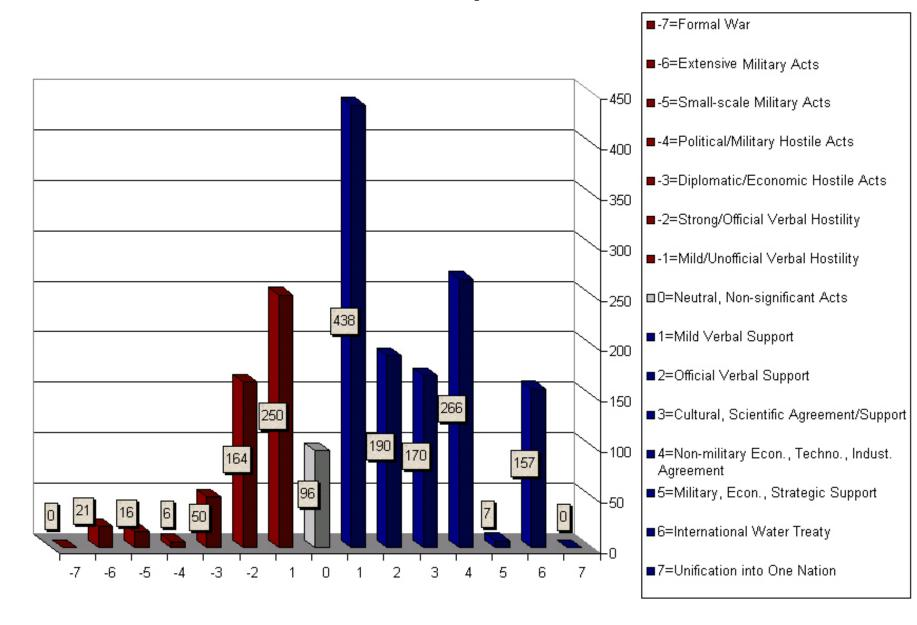


www.transboundarywaters.orst.edu

DATE	BASIN	COUNTRIES	BAR SCALE	EVENT SUMMARY	ISSUE TYPE
12/5/73	La Plata	Argentina Paraguay	4	PRY AND ARG AGREE TO BUILD 1B DAM, HYDROELECTRIC PROJECT	Infrastructure
1/1/76	Ganges	Bangladesh IndiaUnited Nations	-2	Bangladesh lodges a formal protest against India with the United Nations, which adopts a consensus statement encouraging the parties to meet urgently, at the level of minister, to arrive at a settlement.	Quantity
7/3/78	Amazon	BoliviaBrazil Colombia Ecuador GuyanaPeru Suriname Venezuela	6	Treaty for Amazonian Cooperation	Economic Development
4/7/95	Jordan	IsraelJordan	4	Pipeline from Israel storage at Beit Zera to Abdullah Canal (East Ghor Canal) begins delivering water stipulated in Treaty (20 MCM summer, 10 MCM winter). The 10 mcm replaces the 10 mcm of desalinated water stipulated Annex II, Article 2d until desalinization plant completed	Quantity
6/1/99	Senegal	MaliMauritania	-3	13 people died in communal clashes in 6/99 along border between Maur. & Mali; conflict started when herdsmen in Missira-Samoura village in w. Mali, refused to allow Maur. horseman to use watering hole; horseman returned w/ some of his clansmen, attacking village on 6/20/99, causing 2 deaths; in retaliation that followed, 11 more died.	Quantity

Events Database, Example

Number of Events by BAR Scale



Institutional Resiliency Argument

Transboundary water institutions are resilient over time, even between hostile riparians, even as conflict is waged over other issues:

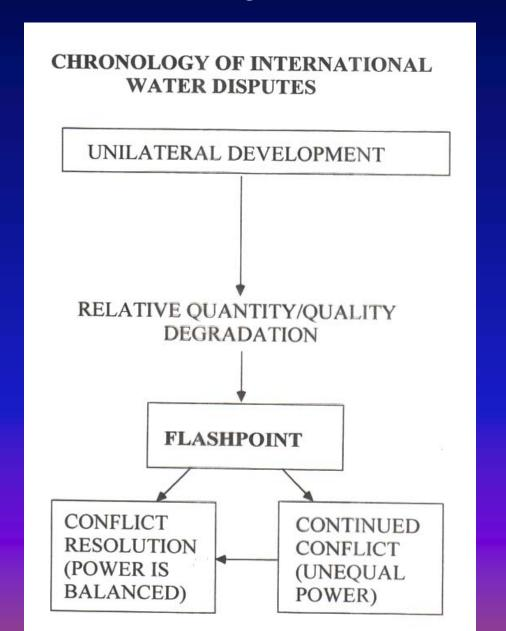
- Picnic Table Talks
- •Mekong Committee
- •Indus River Commission
- Caucasus
- •SADC Region

Water Myths and Water Facts

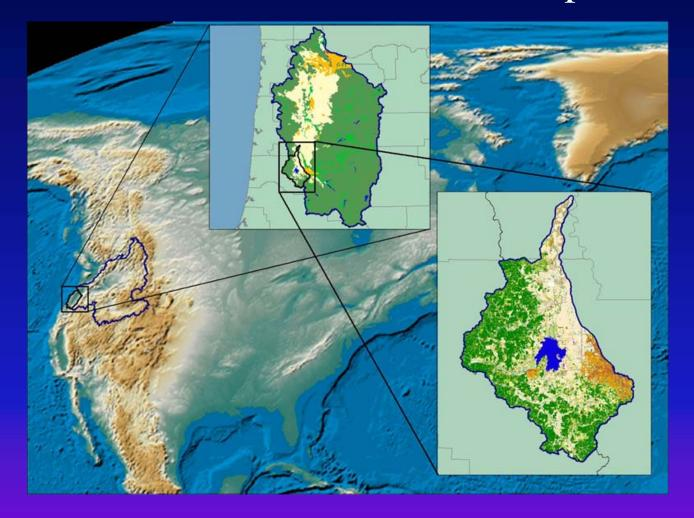
Myth 2: Everything is OK

- Decades of tension, degradation, and inefficiency
- Conflict within and between multiple scales
- Regional instability in areas of security concern
- Climate change and its impacts on water resources

Decades of Tension, Degradation, and Inefficiency

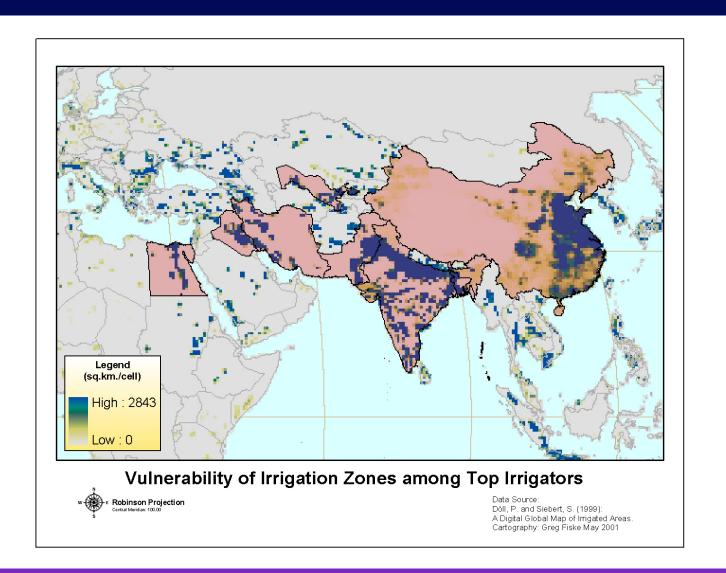


Conflict Within and Between Multiple Scales



The smaller the scale, the greater the likelihood of dispute.

Regional Instability in Areas of Security Concern



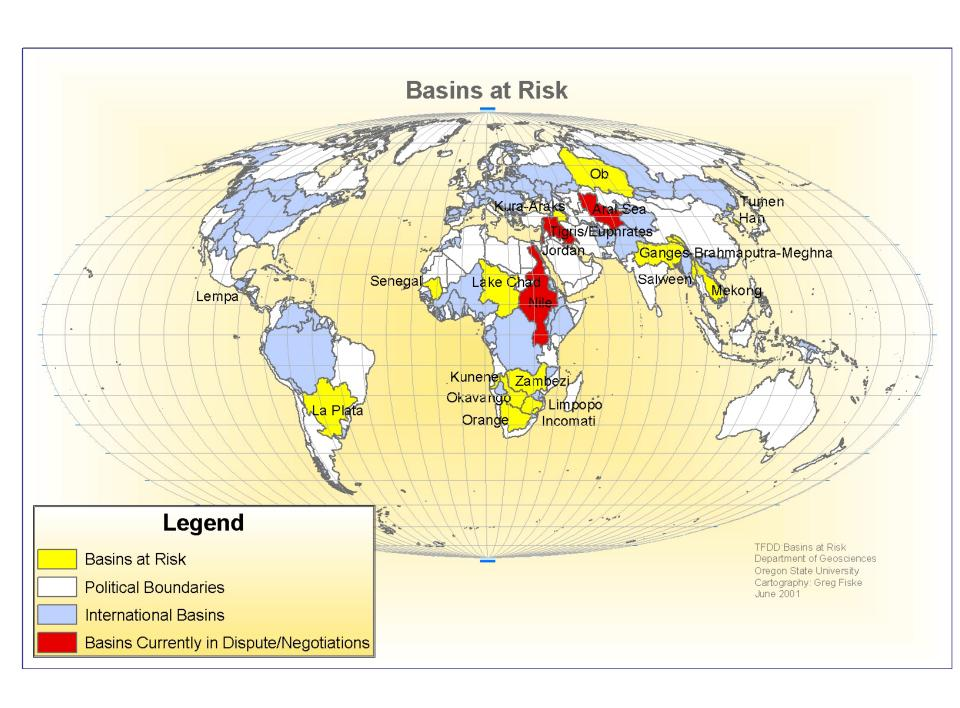
BASINS AT RISK: Working Hypothesis

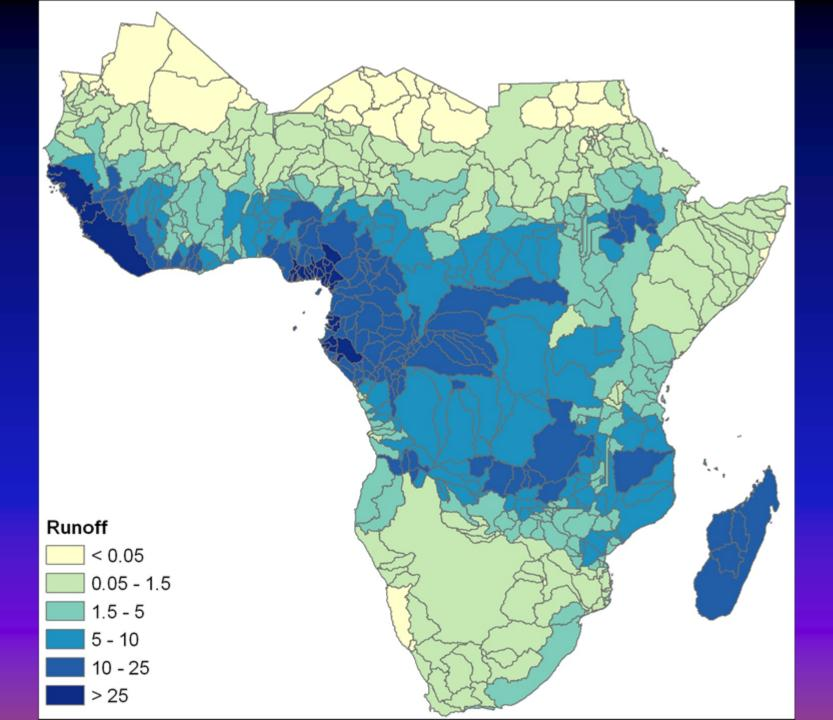
"The likelihood of conflict rises as the rate of change within the basin exceeds the institutional capacity to absorb that change."

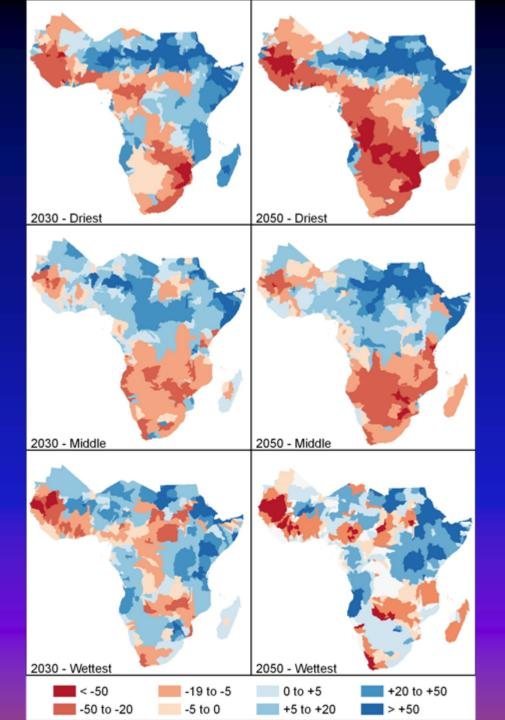
What *are* indicators?

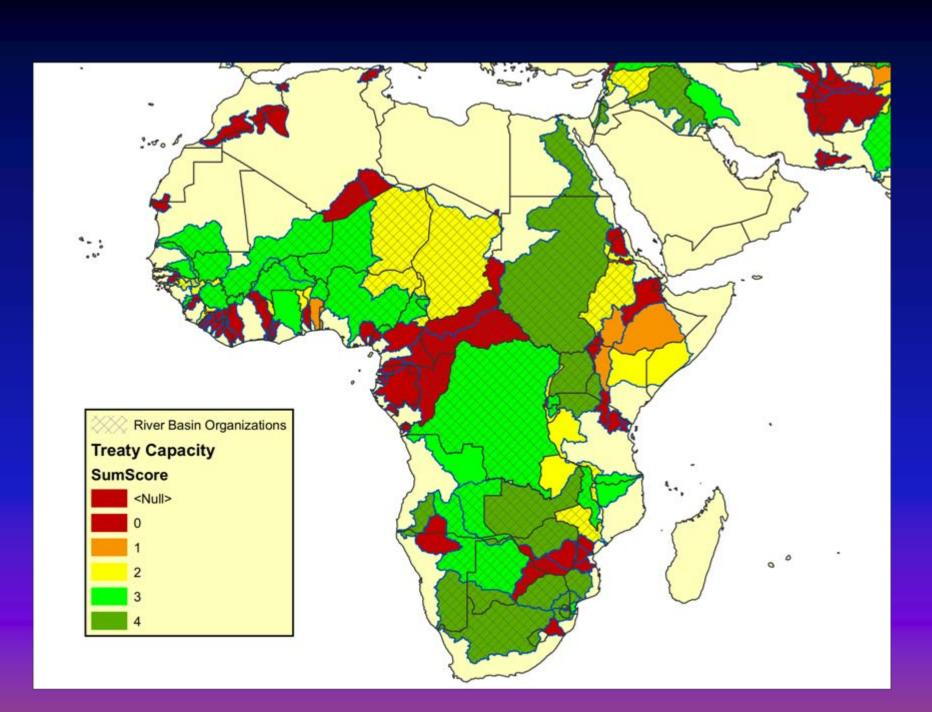
Sudden physical changes or lower institutional capacity are more conducive to disputes:

- 1) Uncoordinated development: a major project *in the absence* of a treaty or commission
- 2) "Internationalized basins"
- 3) General animosity

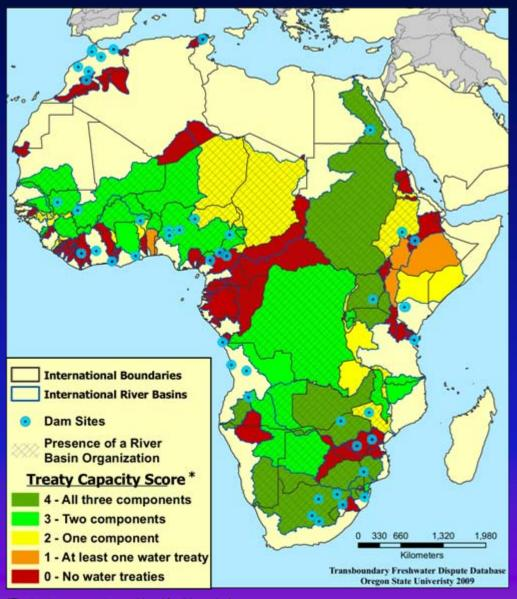








River Basin Organizations and Treaty Capacity



^{*}The treaty components considered for this analysis are:

⁻ presence of water allocation formula(s)

⁻ presence of provision(s) for dealing with variability

⁻ presence of conflict resolution mechanism(s).

Water and Cooperation

"But the water problems of our world need not be only a cause of tension; they can also be a catalyst for cooperation

....If we work together, a secure and sustainable water future can be ours."

- Kofi Annan, February 2002