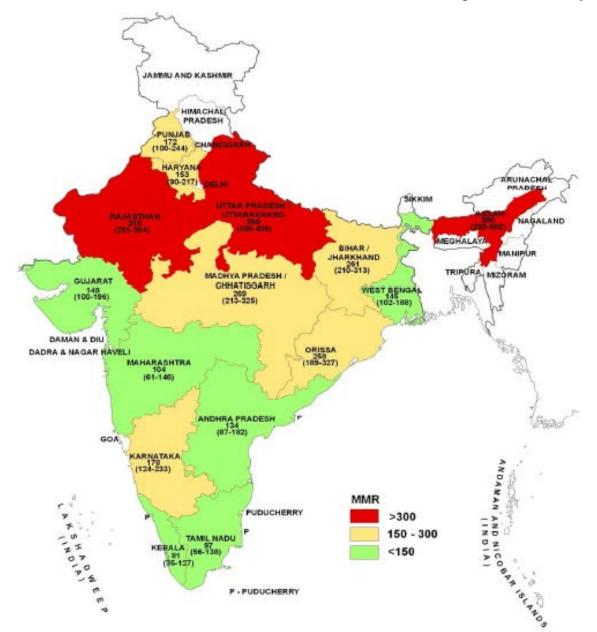
# States in India vs Countries in the World (In Millions)

```
Uttar Pradesh 199.6 195.4 Brazil
  Maharashtra 112.4 127.0 Japan
         Bihar 103.8 110.5 Mexico
   West Bengal 91.3 93.6
                           Philippines
Andhra Pradesh 84.7 82.1
                           Germany
Madhya Pradesh 72.6 72.7
                          Turkey
     Tamil Nadu 72.1 68.1
                           Thailand
      Rajasthan 68.6 62.8
                           France
                          United Kingdom
      Karnataka 61.1 61.9
        Gujarat 60.4 60.1
                           Italy
        Odisha 41.9 40.7
                          Argentina
         Kerala 33.4 33.9 Canada
     Jharkhand 33.0 32.4 Morocco
         Assam31.2 31.5 Iraq
        Punjab 27.7 27.9 Malaysia
   Chhattisgarh 25.5 26.2 Saudi Arabia
       Haryana 25.4 21.5 Australia
```

**Source: State of World Population 2010** 

# Regional Variations: Maternal Mortality Ratio\* (MMR)



Extract from - Special Bulletin (2011) on Maternal Mortality in India 2007-09 (SRS) Office of Registrar General, India \*MMR: Maternal deaths per 1,00,000 live births

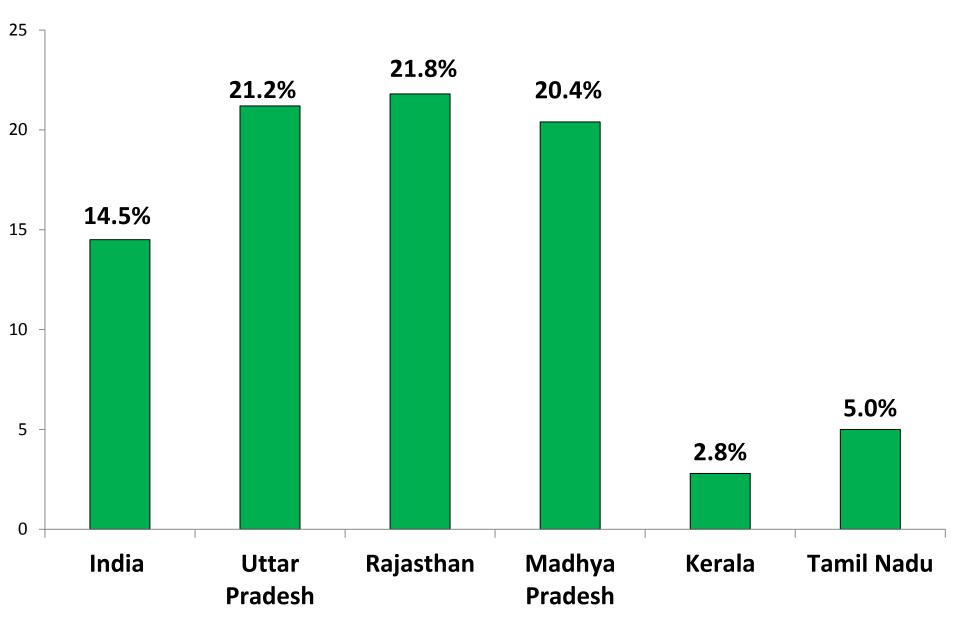
#### **Levels of MMR by Regions 2007-09**

Region	MMR	% to Total Maternal Deaths
EAG* states & Assam	308	61.6
Southern states	127	11.4
Other states	149	27.0
India	212	100.0

In the Industrial countries the average MMR (adjusted 2008) is 14

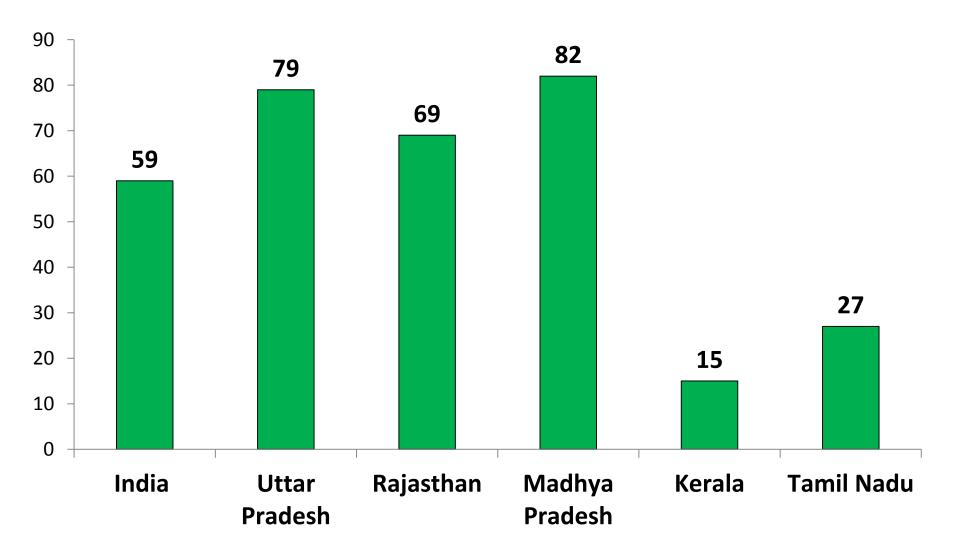
EAG\* (Empowered Action Group) states are Bihar, Jharkhand, Chhattisgarh, Madhya Pradesh, Odisha, Rajasthan, Uttar Pradesh and Uttarakhand

## **Percentage of Infant Deaths to Total Deaths 2010**



Source: Registrar General of India, Ministry of Home Affairs (SRS, 2011)

# **Under-Five Mortality Rates 2010**



Source: Registrar General of India, Ministry of Home Affairs (SRS, 2011)