

# **Trafficking in Persons**

**United Nations Expert Group Meeting on International Migration and Development** 

(July, 2005)

by

Irena Omelaniuk

**Migration Adviser, The World Bank** 



#### **Trafficking Defined**

- 3(A) Trafficking in persons shall mean the recruitment, transportation, transfer, harbouring or receipt of persons, by means of the threat or use of force or other forms of coercion, of abduction, of fraud, of deception, of the abuse of power or of a position of vulnerability or of the giving or receiving of payments or benefits to achieve the consent of a person having control over another person, for the purpose of exploitation. Exploitation shall include, at a minimum, the exploitation of the prostitution of others or other forms of sexual exploitation, forced labour or services, slavery or practices similar to slavery, servitude or the removal of organs



#### **ROOT CAUSES**

- Poverty (particularly in rural areas)\*
- Lack of opportunities/unemployment
- Conflicts/displacement
- Lack of information on safe migration
- Social and cultural practice
- marginalization/subordination of women and girls
- Entrusting children to friends or relatives
- sale into marriage by family
- Demand (military sites, demography)



# **Trafficking and Development**

- Re-directs benefits of migration
  - depletes human capital
  - reduces "returns" to home country
  - leads to breakdown of families
  - forces children to work
  - reinforces illiteracy/poverty cycle
  - perpetuates social inequalities
  - cost to public health
  - cost to security



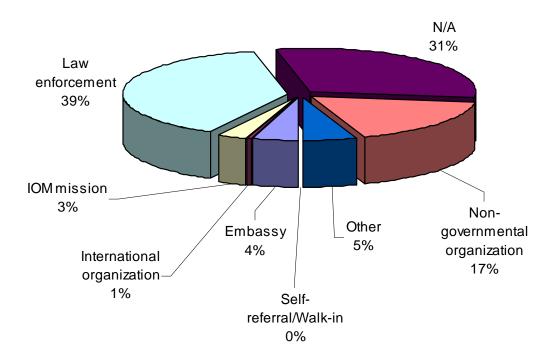
# **IOM Counter Trafficking Database**



Cases assisted by IOM in January 2001 - June 2005



#### **Type of Referring Organization**



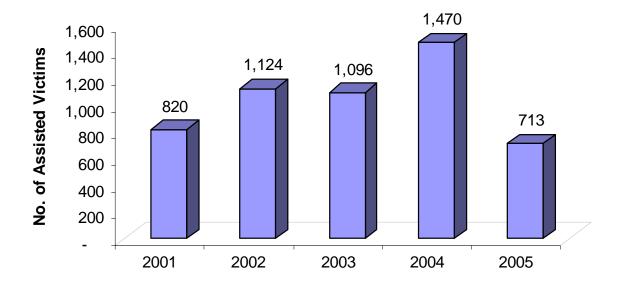
| Referring Organization        | Number | Percentage |
|-------------------------------|--------|------------|
| Embassy                       | 228    | 4.37%      |
| International organization    | 36     | 0.69%      |
| IOM mission                   | 149    | 2.85%      |
| Law enforcement               | 2,025  | 38.77%     |
| N/A                           | 1,602  | 30.67%     |
| Non-governmental organization | 908    | 17.38%     |
| Other                         | 273    | 5.23%      |
| Self-referral/Walk-in         | 2      | 0.04%      |
| Total                         | 5,223  | 100%       |



#### **OVERVIEW**

#### No. of Victims Assisted by Year

#### Year 2001- June 2005 - 5,223 Cases



| Year  | Number | Percentage |
|-------|--------|------------|
| 2001  | 820    | 15.70%     |
| 2002  | 1,124  | 21.52%     |
| 2003  | 1,096  | 20.98%     |
| 2004  | 1,470  | 28.14%     |
| 2005  | 713    | 13.65%     |
| Total | 5,223  | 100.00%    |



#### **Countries where Victims were trafficked to**

| Country/Province of Destination | Number | %     |
|---------------------------------|--------|-------|
| ALBANIA                         | 244    | 4.67% |
| ARGENTINA                       | 66     | 1.26% |
| ARMENIA                         | 6      | 0.11% |
| AUSTRIA                         | 12     | 0.23% |
| AZERBAIJAN                      | 5      | 0.10% |
| BELARUS                         | 445    | 8.52% |
| BELGIUM                         | 16     | 0.31% |
| BOLIVIA                         | 1      | 0.02% |
| BOSNIA AND HERZEGOVINA          | 409    | 7.83% |
| BULGARIA                        | 197    | 3.77% |
| COLOMBIA                        | 172    | 3.29% |
| COTE DIVOIRE                    | 35     | 0.67% |
| CROATIA                         | 31     | 0.59% |
| CYPRUS                          | 1      | 0.02% |
| CZECH REPUBLIC                  | 2      | 0.04% |
| DOMINICAN REPUBLIC              | 4      | 0.08% |
| EASTTIMOR                       | 1      | 0.02% |
| ECUADOR                         | 1      | 0.02% |
| EGYPT                           | 1      | 0.02% |
| ETHIOPIA                        | 2      | 0.04% |
| FRANCE                          | 24     | 0.46% |
| GABON                           | 1      | 0.02% |
| GEORGIA                         | 12     | 0.23% |

| Country/Province of Destination | Number | %      |
|---------------------------------|--------|--------|
| GERMANY                         | 31     | 0.59%  |
| GHANA                           | 151    | 2.89%  |
| GREECE                          | 21     | 0.40%  |
| GUATEMALA                       | 10     | 0.19%  |
| GUINEA                          | 3      | 0.06%  |
| HONG KONG                       | 2      | 0.04%  |
| INDONESIA                       | 1      | 0.02%  |
| IRELAND                         | 1      | 0.02%  |
| ISRAEL                          | 22     | 0.42%  |
| ITALY                           | 152    | 2.91%  |
| JAPAN                           | 1      | 0.02%  |
| KAZAKHSTAN                      | 35     | 0.67%  |
| KOREA, REPUBLIC OF              | 8      | 0.15%  |
| AND MONTENEGRO                  | 517    | 9.90%  |
| KYRGYZSTAN                      | 122    | 2.34%  |
| LEBANON                         | 1      | 0.02%  |
| LIBERIA                         | 1      | 0.02%  |
| YUGOSLAV REPUBLIC OF            | 637    | 12.20% |
| MALAYSIA                        | 81     | 1.55%  |
| MALI                            | 646    | 12.37% |
| MOLDOVA, REPUBLIC OF            | 293    | 5.61%  |
| NETHERLANDS                     | 12     | 0.23%  |
| NICARAGUA                       | 1      | 0.02%  |

| Country/Province of Destination | Number | %       |
|---------------------------------|--------|---------|
| PERU                            | 2      | 0.04%   |
| PHILIPPINES                     | 1      | 0.02%   |
| POLAND                          | 18     | 0.34%   |
| PORTUGAL                        | 3      | 0.06%   |
| ROMANIA                         | 20     | 0.38%   |
| RUSSIAN FEDERATION              | 1      | 0.02%   |
| SINGAPORE                       | 1      | 0.02%   |
| SLOVENIA                        | 2      | 0.04%   |
| SOUTH AFRICA                    | 1      | 0.02%   |
| SPAIN                           | 43     | 0.82%   |
| SWITZERLAND                     | 8      | 0.15%   |
| SYRIAN ARAB REPUBLIC            | 1      | 0.02%   |
| TAJIKISTAN                      | 3      | 0.06%   |
| THAILAND                        | 5      | 0.10%   |
| TURKEY                          | 137    | 2.62%   |
| UKRAINE                         | 359    | 6.87%   |
| UNITED ARAB EMIRATES            | 134    | 2.57%   |
| UNITED KINGDOM                  | 4      | 0.08%   |
| UNITED STATES                   | 1      | 0.02%   |
| Unknown Country                 | 1      | 0.02%   |
| URUGUAY                         | 9      | 0.17%   |
| U <i>Z</i> BEKISTAN             | 32     | 0.61%   |
| Total                           | 5,223  | 100.00% |

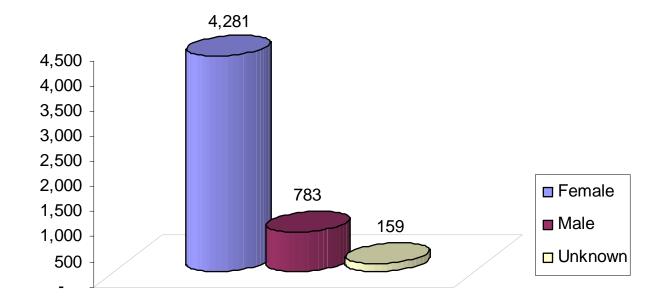
# **Nationality of Victims**

| Nationality               | Number | Percentage |
|---------------------------|--------|------------|
| ALBANIA                   | 120    | 2.30%      |
| ARGENTINA                 | 2      | 0.04%      |
| AZERBAIJAN                | 2      | 0.04%      |
| BELARUS                   | 460    | 8.81%      |
| BENIN                     | 19     | 0.36%      |
| BiH                       | 19     | 0.36%      |
| BULGARIA                  | 357    | 6.84%      |
| BURKINA FASO              | 6      | 0.11%      |
| CAMBODIA                  | 19     | 0.36%      |
| CHINA                     | 2      | 0.04%      |
| COLOMBIA                  | 191    | 3.66%      |
| CONGO, THE DEMOCRATIC     | 2      | 0.04%      |
| COTE DIVOIRE              | 4      | 0.08%      |
| CROATIA                   | 9      | 0.17%      |
| CZECH REPUBLIC            | 1      | 0.02%      |
| DOMINICAN REPUBLIC        | 64     | 1.23%      |
| ECUADOR                   | 15     | 0.29%      |
| EGYPT                     | 1      | 0.02%      |
| EL SALVADOR               | 1      | 0.02%      |
| GEORGIA                   | 7      | 0.13%      |
| GHANA                     | 151    | 2.89%      |
| HONDURAS                  | 4      | 0.08%      |
| HUNGARY                   | 2      | 0.04%      |
| INDONESIA                 | 62     | 1.19%      |
| IRAN, ISLAMIC REPUBLIC OF | 1      | 0.02%      |
| KAZAKHSTAN                | 29     | 0.56%      |
| KENYA                     | 1      | 0.02%      |
| KOSOVO                    | 37     | 0.71%      |
| KYRGYZSTAN                | 136    | 2.60%      |

| Nationality           | Number | Percentage |
|-----------------------|--------|------------|
| LEBANON               | 2      | 0.04%      |
| LITHUANIA             | 2      | 0.04%      |
| MACAU                 | 5      | 0.10%      |
| MACEDONIA, THE FORMER | 1      | 0.02%      |
| MALDIVES              | 2      | 0.04%      |
| MALI                  | 648    | 12.41%     |
| MOLDOVA, REPUBLIC OF  | 1055   | 20.20%     |
| MONTENEGRO            | 9      | 0.17%      |
| MOROCCO               | 1      | 0.02%      |
| NIGERIA               | 6      | 0.11%      |
| PARAGUAY              | 2      | 0.04%      |
| PERU                  | 5      | 0.10%      |
| PHILIPPINES           | 1      | 0.02%      |
| POLAND                | 2      | 0.04%      |
| ROMANIA               | 763    | 14.61%     |
| RUSSIAN FEDERATION    | 74     | 1.42%      |
| SERBIA                | 43     | 0.82%      |
| SLOVAKIA              | 1      | 0.02%      |
| SLOVENIA              | 1      | 0.02%      |
| SRI LANKA             | 1      | 0.02%      |
| TAJIKISTAN            | 5      | 0.10%      |
| TOGO                  | 1      | 0.02%      |
| TURKMENISTAN          | 2      | 0.04%      |
| UGANDA                | 1      | 0.02%      |
| UKRAINE               | 624    | 11.95%     |
| Unknown Country       | 5      | 0.10%      |
| UZBEKISTAN            | 236    | 4.52%      |
| VIET NAM              | 1      | 0.02%      |
| Total                 | 5223   | 100.00%    |



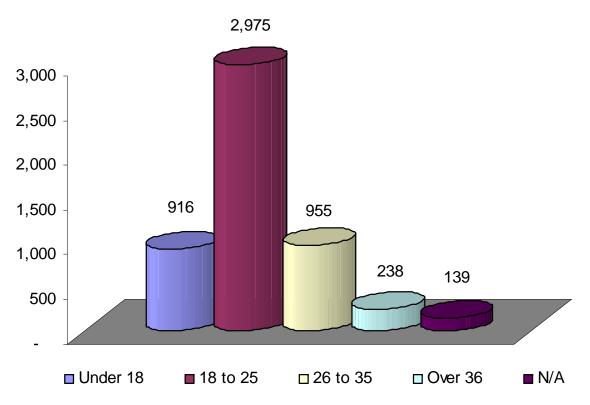
#### **Gender of the Victims**



| Sex     | Number | Percentage |
|---------|--------|------------|
| Female  | 4,281  | 81.96%     |
| Male    | 783    | 14.99%     |
| Unknown | 159    | 3.04%      |
| Total   | 5,223  | 100.00%    |



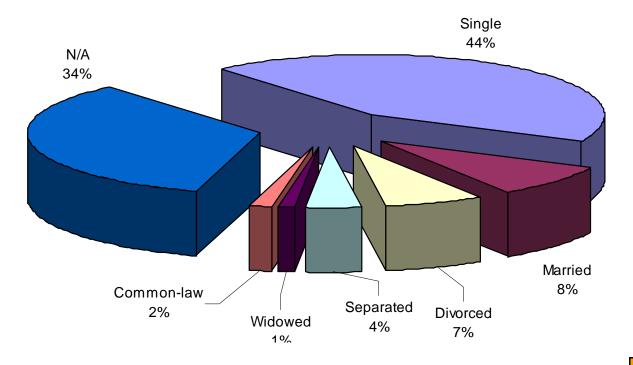
# **Age Range**



| Age Range | Number | Percentage |
|-----------|--------|------------|
| Under 18  | 916    | 17.54%     |
| 18 to 25  | 2,975  | 56.96%     |
| 26 to 35  | 955    | 18.28%     |
| Over 36   | 238    | 4.56%      |
| N/A       | 139    | 2.66%      |
| Total     | 5,223  | 100.00%    |



#### **Marital Status**

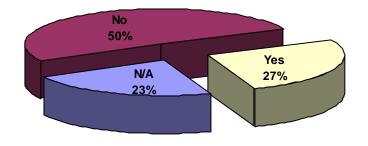


| Marital Status | Number | Percentage |
|----------------|--------|------------|
| Single         | 2,270  | 43.46%     |
| Married        | 437    | 8.37%      |
| Divorced       | 368    | 7.05%      |
| Separated      | 210    | 4.02%      |
| Widowed        | 45     | 0.86%      |
| Common-law     | 99     | 1.90%      |
| N/A            | 1,794  | 34.35%     |
| Total          | 5,223  | 100.00%    |



#### **Parenthood**

#### a. Does the Victim have children?



| 5 |  |
|---|--|
|   |  |
| \ |  |

 Have Children?
 Number
 Percentage

 N/A
 1,183
 22.65%

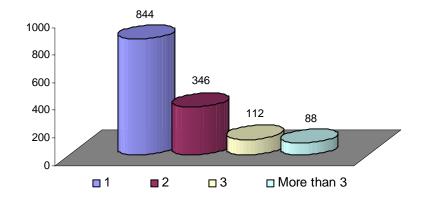
 No
 2,650
 50.74%

 Yes
 1,390
 26.61%

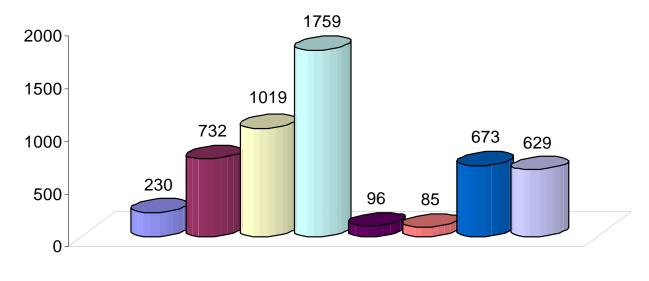
 Total
 5,223
 100.00%

b. If Yes, how many?

| If Yes, how many? | Number | Percentage |
|-------------------|--------|------------|
| 1                 | 844    | 60.72%     |
| 2                 | 346    | 24.89%     |
| 3                 | 112    | 8.06%      |
| More than 3       | 88     | 6.33%      |
| Total             | 1,390  | 100.00%    |



#### **Education**



- College/University
- N/A
- Primary school

- High school
- None
- ☐ Trade/Technical/Vocational school

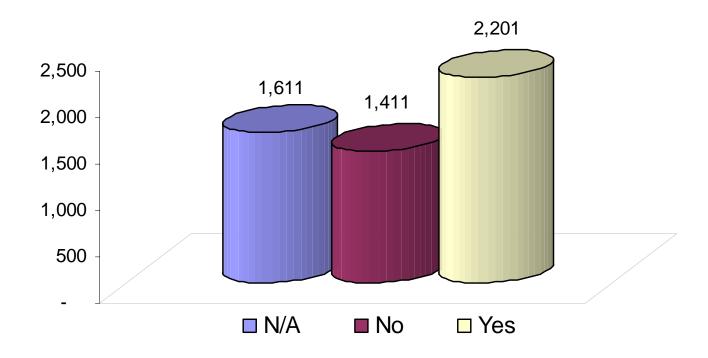
| Middle | 'Elementary | school |
|--------|-------------|--------|
|--------|-------------|--------|

| Other |
|-------|
|-------|

| Education Level     | Number | Percentage |
|---------------------|--------|------------|
| College/University  | 230    | 4.40%      |
| High school         | 732    | 14.01%     |
| Middle/Elementary   |        |            |
| school              | 1019   | 19.51%     |
| N/A                 | 1759   | 33.68%     |
| None                | 96     | 1.84%      |
| Other               | 85     | 1.63%      |
| Primary school      | 673    | 12.89%     |
| Trade/Technical/Voc |        |            |
| ational school      | 629    | 12.04%     |
| Total               | 5,223  | 100.00%    |



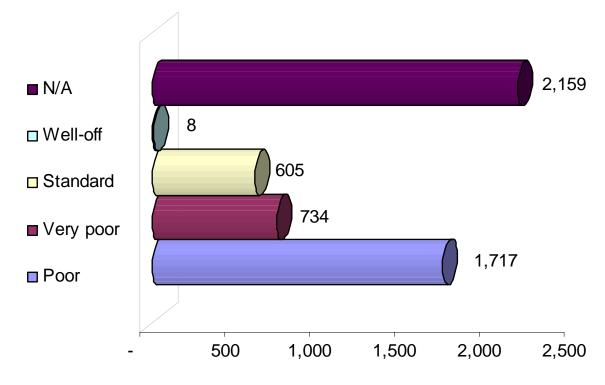
## Work experience before being trafficked?



| Work Experience | Number | Percentage |
|-----------------|--------|------------|
| N/A             | 1,611  | 30.84%     |
| No              | 1,411  | 27.02%     |
| Yes             | 2,201  | 42.14%     |
| Total           | 5,223  | 100.00%    |



## **Family Economic Status**



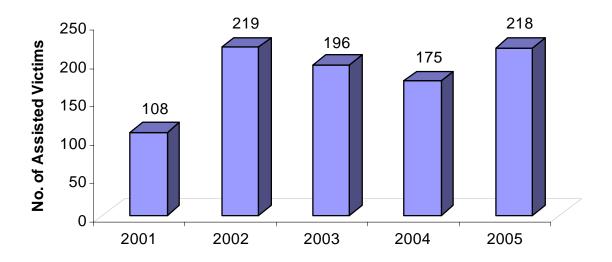
| Family Ecomomic Status | Number | Percentage |
|------------------------|--------|------------|
| Poor                   | 1,717  | 32.87%     |
| Very poor              | 734    | 14.05%     |
| Standard               | 605    | 11.58%     |
| Well-off               | 8      | 0.15%      |
| N/A                    | 2,159  | 41.34%     |
| Total                  | 5,223  | 100.00%    |



## Trafficked children

#### No. of Victims Assisted by Year

#### Year 2001- June 2005 - 916 Minor Cases



| Years | Number | Percentage |
|-------|--------|------------|
| 2001  | 108    | 11.79%     |
| 2002  | 219    | 23.91%     |
| 2003  | 196    | 21.40%     |
| 2004  | 175    | 19.10%     |
| 2005  | 218    | 23.80%     |
| Total | 916    | 100.00%    |



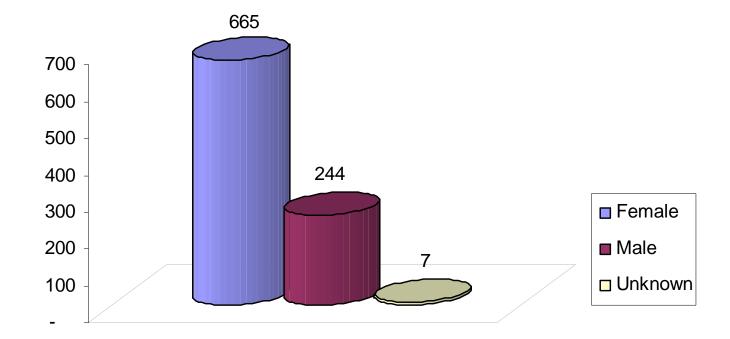
# **Nationality of Child Victims**

| Nationality            | Number | Percentage |
|------------------------|--------|------------|
| ALBANIA                | 40     | 4.37%      |
| ARGENTINA              | 1      | 0.11%      |
| BELARUS                | 33     | 3.60%      |
| BENIN                  | 16     | 1.75%      |
| BOSNIA AND HERZEGOVINA | 8      | 0.87%      |
| BULGARIA               | 100    | 10.92%     |
| BURKINA FASO           | 6      | 0.66%      |
| CAMBODIA               | 5      | 0.55%      |
| COLOMBIA               | 10     | 1.09%      |
| DOMINICAN REPUBLIC     | 1      | 0.11%      |
| ECUADOR                | 11     | 1.20%      |
| GEORGIA                | 1      | 0.11%      |
| GHANA                  | 149    | 16.27%     |
| HONDURAS               | 4      | 0.44%      |
| INDONESIA              | 2      | 0.22%      |
| Iran                   | 1      | 0.11%      |

| Nationality           | Number | Percentage |
|-----------------------|--------|------------|
|                       |        | )          |
| KOSOVO, PROVINCE OF   | 15     | 1.64%      |
| KYRGYZSTAN            | 25     | 2.73%      |
| MACAU                 | 2      | 0.22%      |
| MACEDONIA, THE FORMER | 1      | 0.11%      |
| MALDIVES              | 1      | 0.11%      |
| MALI                  | 172    | 18.78%     |
| MOLDOVA, REPUBLIC OF  | 92     | 10.04%     |
| MONTENEGRO, PROVINCE  | 7      | 0.76%      |
| PARAGUAY              | 2      | 0.22%      |
| ROMANIA               | 146    | 15.94%     |
| RUSSIAN FEDERATION    | 8      | 0.87%      |
| SERBIA, PROVINCE OF   | 15     | 1.64%      |
| SLOVAKIA              | 1      | 0.11%      |
| TAJIKISTAN            | 1      | 0.11%      |
| UKRAINE               | 26     | 2.84%      |
| UZBEKISTAN            | 14     | 1.53%      |
| Total                 | 916    | 100.00%    |



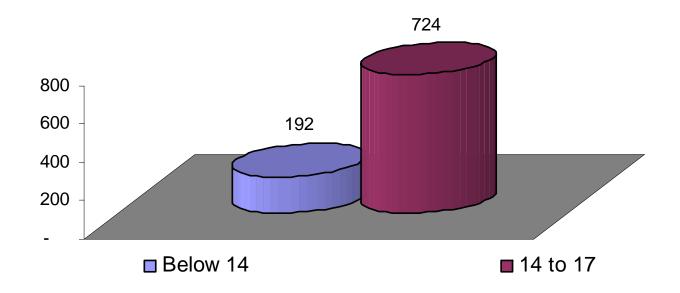
## **Gender of Child Victims**



| Sex     | Number | Percentage |
|---------|--------|------------|
| Female  | 665    | 72.60%     |
| Male    | 244    | 26.64%     |
| Unknown | 7      | 0.76%      |
| Total   | 916    | 100.00%    |



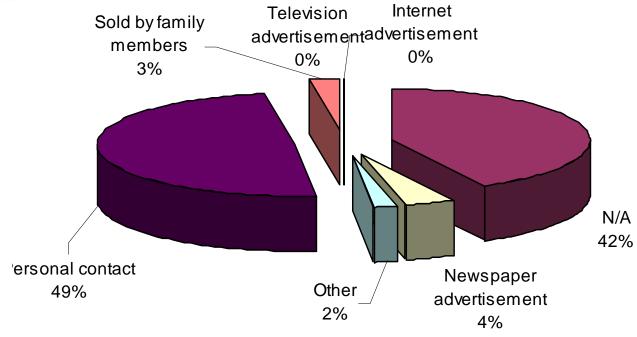
# **Age Range of Children**



| Age Range | Number | Percentage |
|-----------|--------|------------|
| Below 14  | 192    | 20.96%     |
| 14 to 17  | 724    | 79.04%     |
| Total     | 916    | 100.00%    |



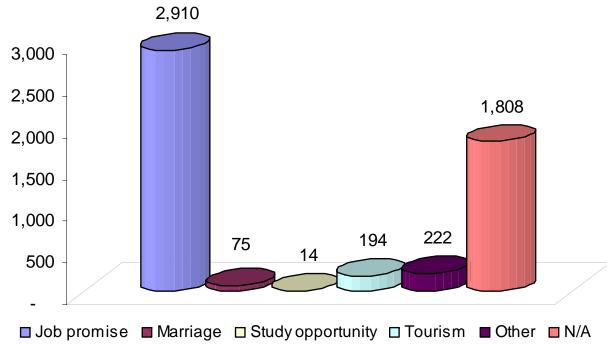
## Recruitment



| Recruitment method       | Number | Percentage |
|--------------------------|--------|------------|
| Internet advertisement   | 4      | 0.08%      |
| N/A                      | 2,204  | 42.20%     |
| Newspaper advertisement  | 222    | 4.25%      |
| Other                    | 97     | 1.86%      |
| Personal contact         | 2,560  | 49.01%     |
| Sold by family members   | 134    | 2.57%      |
| Television advertisement | 2      | 0.04%      |
| Total                    | 5,223  | 100.00%    |



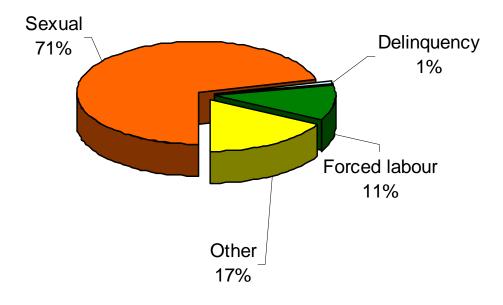
#### **Proposal Before Leaving Home Country**



| What was the victim proposed? | Number | Percentage |
|-------------------------------|--------|------------|
| Job promise                   | 2,910  | 55.72%     |
| Marriage                      | 75     | 1.44%      |
| Study opportunity             | 14     | 0.27%      |
| Tourism                       | 194    | 3.71%      |
| Other                         | 222    | 4.25%      |
| N/A                           | 1,808  | 34.62%     |
| Total                         | 5,223  | 100.00%    |



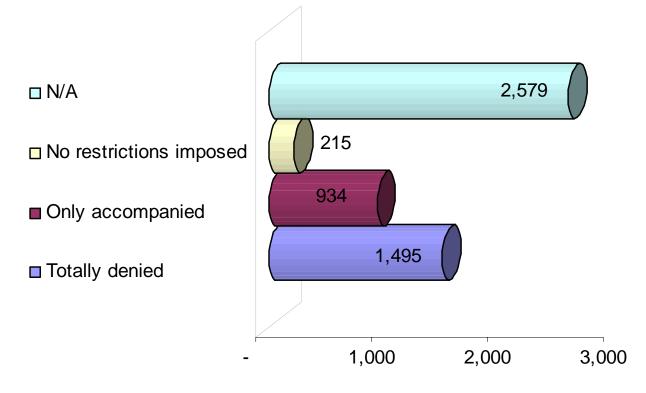
## **Type of Exploitation at Destination**



| Type of Exploitation | Number | Percentage |
|----------------------|--------|------------|
| Sexual               | 3,696  | 70.76%     |
| Delinquency          | 56     | 1.07%      |
| Forced labour        | 565    | 10.82%     |
| Other                | 906    | 17.35%     |
| Total                | 5,223  | 100.00%    |



#### **Freedom of Movement**



| Freedom of Movement     | Number | Percentage |
|-------------------------|--------|------------|
| Totally denied          | 1,495  | 28.62%     |
| Only accompanied        | 934    | 17.88%     |
| No restrictions imposed | 215    | 4.12%      |
| N/A                     | 2,579  | 49.38%     |
| Total                   | 5,223  | 100.00%    |



# Much Study, Little Legislative Action?

- Lack of resources?
- Lack of political will?
- Lack of knowledge?\*\*\*
- Lack of persuasive, strategic, collaborative research?
- Methodology???



# **Future steps**

- more empirical data/research
- analysis of poverty, gender, labor markets, vulnerability/exclusion, family, community
- model legislation
- capacity building of NGOs, police, judiciary, teachers, diplomats etc
- information campaigns/hotlines
- cross-border collaboration
- witness protection/legal status
- better coordination of agencies